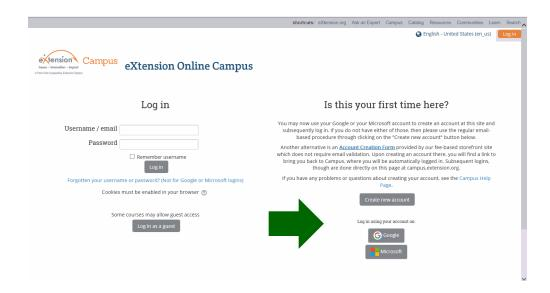
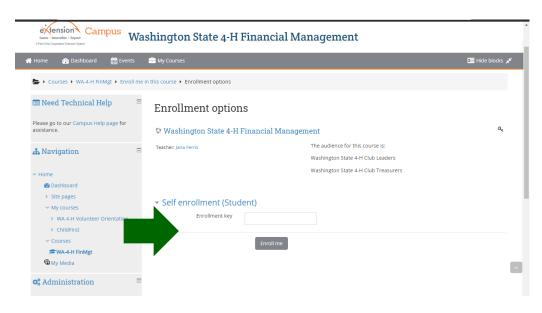
## **How to access eXtension Financial Video**

- **1. Go to** <a href="https://campus.extension.org/user/view.php?id=200427&course=1753">https://campus.extension.org/user/view.php?id=200427&course=1753</a>
- 2. Create new account or if you use Gmail/Microsoft you can select that option (If you have an existing account jump to step 4)



- 3. Complete settings up your new account, once completed eXtension will send a link to your email for verification. Please keep your Username and Password for future use.
- 4. You will need to enter an enrollment key to continue. The key is WHITMAN make sure all letters are capital.

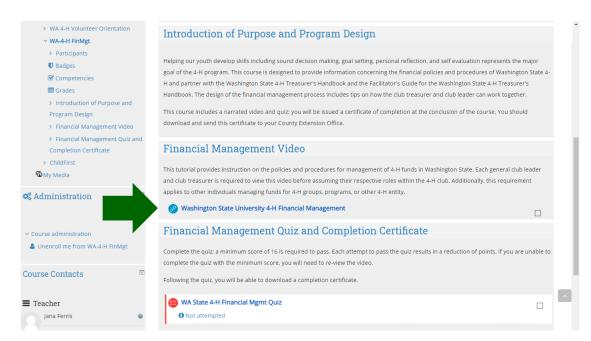


## How to access eXtension Financial Video

5. Once Logged In on the left hand side select courses, then WA 4-H FinMgt.



6. Right click on the blue link circle and select open link in new tap. The video should open on YouTube.



7. Once you have completed the video close the YouTube tab and select the red circle to complete the 5 question quiz.

