



# 4-H Fair Exhibitor Guide 2024

1.	Table of Contents	Pages 1 - 3
2.	General 4-H Division	Page 3
3.	4-H Membership and General Fair Rules	Pages 3-6
4.	4-H Livestock Market Animal Auction	Pages 7-13
5.	4-H Still Life Auction	Page 13-14
6.	4-H Resolution Procedures at the San Juan County Fair	Pages 18 - 19
7.	Special 4-H Awards and Acknowledgements	Pages 20 - 21
8.	4-H Self-Determined Projects	Page 22

### 4-H Still Life Departments 1 - 27 (minor adjustments needed on page numbers)

Department 1 – 4-H Demonstrations	. Page 23
Department 2 – 4-H Educational Booth Display	Page 24
Department 3 – 4-H Interactive Display	Page 25
Department 4 – 4-H Educational Displays	Page 26
Department 5 – 4-H Round Robin	. Page 27
Department 6 - 4-H Herdsmanship	. Page 28
Department 7 – 4-H Animal Costume Event	Page 29
Department 8 – 4-H Performing Arts	Page 30
Department 9 – 4-H Shooting Sports	. Page 31
Department 10 – 4-H Clothing & Activities	Page 32
Department 11 – 4-H Sewn Home Décor	. Page 33
Department 12 – 4-H Needlecraft	Page 34
Department 13 – 4-H Spinning/Weaving	Page 35
Department 14 – 4-H Foods	Page 36
Department 15 – 4-H Food Preservation	Page 37







Department 16 – 4-H Food as Science	Page 38
Department 17 – 4-H Table Decorating Arts	Page 39
Department 18 – 4-H Crafts and Applied Arts	Pages 40 - 41
Department 19 - 4-H Lego	
Department 19 – 4-H Fine Arts	Page 42
Department 20 – 4-H Photography	Pages 43 - 45
Department 21 – 4-H Natural Science	Pages 46 - 47
Department 22 – 4-H Technological Science	Pages 48 - 49
Department 23 – 4-H Social Science	Page 50
Department 24 – 4-H Horticulture	Page 51
Department 25 – 4-H Fleece	Page 52
Department 26 – 4-H Tanning	Page 53
Department 27 – 4-H Communicative Arts	Page 54

### 4-H Small & Large Animal Departments 28-38

Department 28 – 4-H Rabbits & Cavies	Pages 55 -56
Department 29 – 4-H Poultry	Pages 57 - 58
Department 30 – 4-H Dogs	
Department 31 – 4-H Cats	Page 62
Department 32 – 4-H Pocket & Exotic Pets	Page 63
Department 33 – 4-H Dairy Cattle	Page 64
Department 34 – 4-H Beef Cattle	
Department 35 – 4-H Sheep	Page 66







Department 36 - 4-H Swine	Page 67
Department 37 – 4-H Llama & Alpaca	Page 68
Department 38 – 4-H Goats	Pages 69 - 70
Department 39 – 4-H Judging Contests	Page 71
Department 40 – 41 4-H Equine	Pages 72 - 77

# 4-H DIVISION - Updated February 15, 2024

#### WSU EXTENSION STAFF:

Caitlin Blethen	County Extension Interim Director <u>cblethen@wsu.edu</u>
4-H Regional Specialists	TBD
Jennifer Krembs	4-H Program Coordinator, <u>jennifer.krembs@wsu.edu</u>
Kandace Calandra	WSU 4-H Event Coordinator (Seasonal), <u>kandace.calandra@wsu.edu</u>
Caitlin Blethen	Master Gardeners Program Coordinator, <u>mg.sanjuancounty@wsu.edu</u>
Rebecca Moore	Agricultural Program Coordinator, <u>rebecca.moore1@wsu.edu</u>
Lucy Graves	Office Manager, <u>lucu.graves@wsu.edu</u>
Phone:	(360) 378-4414 (office) or (360) 350-2209 (cell)
Location:	221 Weber Way Suite LL, Friday Harbor, WA 98250
E-mail:	<u>sanjuan.4-h@wsu.edu</u>
Website:	http://sanjuan.wsu.edu

### **4-H SUPERINTENDENTS:**

Please contact the WSU San Juan County Extension Office for the most up to date Superintendents (360) 378-4414.

#### Instructions how to use this book:

All 4-H members, their families and leaders, please read the following instructions carefully as well as those in Open Class. Every 4-H member must know and understand the rules and regulations pertaining to his or her individual project areas. If you have questions, please call the WSU Extension Office at (360)378-4414.

# **4-H MEMBERSHIP & GENERAL FAIR RULES**

Refer to WA State 4-H Policy and Procedure Handbook

Requirements to participate at the San Juan County Fair and receive Premium Points:

- 1. Meet enrollment deadlines for the current year.
- 2. Meet animal ownership deadlines as stated in the Washington State University 4-H Policy and Procedure Handbook.
- 3. Submit Fair Entry online by Deadline July 25, 2024.
- 4. Meet all other deadlines and requirements for project areas (i.e. Horse Certificates and Horse Lease Agreements, etc.).

Requirements for State Fair participation and exhibition:







 In addition to the department rules, eligibility for State Fair includes completion of the San Juan County requirements for member Year-End Completion (refer to San Juan County 4-H Leaders Council Policy).

Age Divisions are determined by the age as of October 1 of the current 4-H year.



- Eligible members must have reached their 8<sup>th</sup> birthday by October 1 of the current 4-H year to be eligible for competitive situations, including livestock shows and auction sales.
- Premium Points are only given to eligible members. Premiums will be paid on a per point basis, with the amount per point determined by the County Fair Board. Cloverbud members are not eligible to compete but may participate in noncompetitive situations. They will not receive premium money but will receive a ribbon for their efforts.
- According to the WA State Fairs Commission Guidelines for Evaluation of County Fair, every exhibit in the Fair must be in place for public viewing for at least seven hours to qualify for premium points. The SJC Fair Board intends to comply with this guideline.
- 4-H uses the Danish System of judging. The Judge will determine Best of Show, Award of Achievement or Award of Merit if warranted. Groups or Club entries will be awarded one rosette.
- Each 4-H Department must award to the highest qualifying blue ribbons a Grand Champion and Reserve Champion rosette ribbon.
- No entries will be accepted or judged that were part of a school assignment or evaluated at a previous time or event.
- All exhibits must have been made or produced by the 4-H member during the current 4-H year. Please refer to the Washington 4-H Policy and Procedure Handbook for livestock exceptions and animal ownership requirements.
- Washington State 4-H Fair: contact the SJ Co. Extension Office at (360)378-4414 for more information on awards and qualifications to participate or visit <a href="https://extension.wsu.edu/4h/fairs/state-4-h-fair/">https://extension.wsu.edu/4h/fairs/state-4-h-fair/</a> for details.
- Department Superintendents and other Fair officials have the authority to make management decisions regarding the 4-H Fair exhibits and entries within their departments as set by 4-H Leaders Council and the Washington State 4-H Program.
- Animal Barns close at TBD Sunday day of Fair. Animals and décor may be taken off the grounds. You are responsible for the cleaning of your pen and project area before Wednesday evening after Fair.
- The 4-H Still Life building closes at TBD Sunday of Fair. Exhibits are allowed to be removed at TBD Sunday OR Monday between 9 AM and noon.

**4-H Dress Code:** 4-H program participants & volunteers are expected to abide by 4-H dress code during Fair:

1. Articles of clothing, which display profanity, products, or slogans, which promote tobacco, alcohol, drugs, sex, or advertise gang symbols or affiliation are prohibited.

2. Items of clothing, which expose bare midriffs, bare chests/cleavage, undergarments, or that are transparent (see-through) are prohibited. Super short shorts, halter- tops, tube shirts, and spaghetti strap (less than one inch) tops are not appropriate.

#### Dress Code from WA State Fair Guide:

Fit/Show Class Attire: In general, clothing should be clean and in good shape (no holes, tears, or wrinkles). Hair should be neatly combed. Long hair needs to be pulled back so it does not cover your face. Take jewelry off, including rings, necklaces, dangling earrings, watches, and bracelets. Avoid bright nail polish. Footwear should be appropriate to the project. Potentially offensive statements on clothing will not be permitted. In general, the following items are not permitted: hats, cell phones and other electronic devices, and chewing gum. Accommodations may be accepted upon request. Adaptations for religious reasons will be permitted. Please notify Fair Management prior to the fair. A breakdown of project attire follows:







DOGS	Girls: suits, dresses, skirts, pant or pant suits. Boys: suites, sports jacket, or casual slacks; dress shirt (sports or polo shirts, sweaters, or vests are recommended).
CATS	Long sleeved shirt. Close toes and flat heeled shoes.
RABBIT CAVY	White button-down, long sleeves shirt, dark pants (slacks or jeans). No shorts, sweaters, jackets, short sleeved shirts, shirts with club names or logos. All clothing should be clean and in good shape. Show coats are permitted as long as they do not have the member's name, 4-H club, county, farm name, or logo of any type (4-H clover is permitted).
EQUINE	Please refer to PNW 4-H Horse Contest Guide, PNW 574.
BEEF SHEEP SWINE MEAT GOAT FLEECE GOAT PYGMY GOAT	Collared shirt, Jeans, Leather Boots (slip on or lace up), Belt.
PACK GOAT	Collared Shirt, Jeans or Hiking Shorts, Belt, Appropriate Footwear. Back pack required.
DAIRY GOAT DAIRY CATTLE	White collared shirt, buttoned at the neck (tie or pin optional). White pants, Belt – black, white, or brown. Close toed shoes. White skirt or dress will be permitted for religious reasons.
LLAMA	Light colored shirts or blouses, with a collar. Black or dark colored pants (dark brown or blue acceptable). Black or dark colored boots or shoes (tennis shoes not permitted). Belt required if pants have belt loops.

#### **4-H ENTRY AND EXHIBIT DEADLINES**

• All 4-H exhibits, regardless of project area or department, must be submitted by July 25, 2024, online in Fair Entry. <u>4-H Entry</u> Form – Online Fair Entry Registration DUE July 25, 2023 - no exceptions. (please note this forum for entry has been open since May 1, 2024)

• San Juan Island and all Islands: Still Life exhibits will be accepted in the Marie Boe 4-H Building date TBD between August 5th-9th. **Optional drop-offs for Shaw, Lopez and Orcas on same day.** 

# This date is applied to all Still Life Departmetns except: Baking (Dept. 14), Horticulture (dept. 25) and Table Setting (Dept 17). These departments are due Tuesday before Fair between 10am - 12 noon to the Marie Boe Building.

- TBD: Horse and cat vet checks on Tuesday, 13th see schedule for timing
- Small and other large animal exhibits must be entered by 2:00 PM on Wednesday, August 14, 2022, with the exception of dogs.
- Dog vet check on Friday of Fair

### ENTRY RULES FOR ALL 4-H PARTICIPANTS

- <u>Special Needs and Accommodations</u>: Please write any special needs or accommodations into your Fair Entry Form online or email <u>kandace.calandra@wsu.edu</u>. Notify the Superintendent of the Project Area and Extension Staff on entry day to Fair.
- All entries must be appropriately tagged when submitted for judging. Please see individual department rules for additional directions where they apply.
- Only one entry is permitted in each Lot (unless noted within the department).
- All youth entering must be currently enrolled 4-H members in San Juan County. They may enter only for the projects in which they are enrolled. The deadline to exhibit in 4-H at the San Juan County Fair is March 1 of each year for animal entries and June 1 of each year for still life entries. It is possible to enroll in 4-H after March 1, but the youth cannot exhibit in the 4-H Division. These youth may exhibit in Open Class.

#### **RULES FOR 4-H ANIMAL PARTICIPANTS**

- No cell phone, iPod or electronic devices used while on herdsmanship duty, in the show ring or horse arena while competing, practicing or warming up.
- 4-H Leaders must notify the appropriate 4-H Superintendents of the Animal Departments of the number and type of animals that will be exhibited by their 4-H members at the Fair by August 1 of the current year.







- Please review "Special Instructions to Livestock Exhibitors" and "Sheep and Goat Scrapie Requirements" listed at the beginning of the Open Class section. These apply to 4-H exhibitors, unless otherwise noted here.
- 4-H animal exhibitors are required to participate in Showmanship, Judging and Herdsmanship. Any exhibitor not
  participating in these required classes will forfeit all premium points, awards and eligibility to sell at auction. The only
  exception to this rule is for showmanship waivers that are approved prior to Fair.
- Any animal exhibited may be used for 4-H judging contests.
- Animal exhibitors must be present to show their own animals in Type classes unless prior arrangements are made with the Superintendent before showing time. All exhibitors must be present to show their own animals in Showmanship classes with the exception of those members who have a waiver approved by the Livestock Market Animal Auction Committee, prior to Fair.
- Shared Animals -Two members may jointly care for and show one animal. These two 4-H members may not compete in the same class or lot at an event. A Shared animal agreement form must be submitted to Extension by animal acquisition dates.
- Herdsmanship (Barn Duty) Small and large animals must have someone in attendance when the Fair is open daily to the public, except during Showmanship or any other event in which all club members are required to participate. Each club and/or barn will arrange their own duty schedule. The youth on barn duty must be a club member. Leaders, friends and parents cannot perform duties of Herdsmanship. Clubs can combine with another club of the same type for Herdsmanship. Please inform Extension Staff of your plans by August 1 of the current year.
  - The 4-H exhibitor must perform herdsmanship, grooming, handling, and exercise of the project animal. This includes clipping and washing the animal. In cases where 4-H exhibitors are physically incapable of doing their own clipping or washing, only bona fide 4-H exhibitors may provide needed assistance. Violations of this rule creates loss of learning experience to the exhibitor and unfair competition to other members, particularly in the Fitting and Showmanship contest, and is cause for disqualification of entry. ONLY EXHIBITORS are allowed in stalls/pens. \*When the safety of the child or the animal is a concern, a 4-H leader can help.

• Exhibiting 4-H members are to perform their own herdsman chores. Herdsmanship done by non-exhibitors can result in forfeit of all awards and premiums by the exhibitor involved.

- Once a 4-Her's animal has been vet checked and approved to be shown, it must remain on the Fairgrounds for the duration of the Fair. If an animal is removed from the grounds, it may not be returned. Animals may be removed Saturday after 8:00PM.
- Please refer to the horned animal rules in the 4-H Policy & Procedure Handbook (section 9.7) for cattle, goats and sheep.
- Please note: All judges for animal projects are not hired for more than two years in a row. (Excludes Round Robin contests)

#### **ISSUES OF ANIMAL HEALTH**

#### Animal Health and the Use of Illegal Drugs

The use of illegal drugs and/or the improper use of animal health products or foreign substances will not be tolerated in the Washington State 4-H Youth Development Program. Extension personnel, 4-H volunteers, families, youth and fair/show officials have a legal and moral obligation not to misuse these products. We have the responsibility to tell others not to use these substances, and to report those who do use any illegal substances. The administration of any drug or medication, which could affect an animal's performance by either creating an unfair advantage or changing the disposition of the animal, is unacceptable. Additionally, there are federal penalties for using illegal substances in animals that are going into the nation's food supply.

### 2024 4-H LIVESTOCK MARKET ANIMAL AUCTION

Date: Auction Registration: Location: Superintendent:

**General Rules:** 

Saturday of Fair Week 12:00 pm to 1:00 pm 4-H Livestock Arena, San Juan County Fairground LeAnne GrosJacques-Burt







**AUCTION PURPOSE:** To provide an incentive to exhibit and sell quality market stock beef, sheep, swine, meat goats, poultry, poultry eggs and rabbits which have reached marketable weight and grade. The 4-H youth seller and the bidders and/or buyers are reminded that the prices paid to the seller on their animal may not, in fact, reflect a true market price at the time of the sale. It is the desire of the sponsors that the buyer of the animals featured in this sale will bid sufficiently to cover the individual Exhibitor's additional expenses incurred. **Any animal sold in the auction must be suitable for processing at the time of the sale**.

**SIFTING COMMITTEE:** The Livestock Market Animal Auction Committee (LMAAC) will form two sifting committees with a minimum of five members and be present at final weigh-in the Tuesday prior to fair from 6pm to 8pm for large animal (market beef, swine, lamb and meat goat) and at a predetermined time for small animal (poultry and rabbit). The committee will be made up the following two groups:

#### Large Animal Sifting Committee

- Veterinarian (hired by SJC Fair)
- Livestock Auction Chair(s)
- Livestock Superintendent
- WSU Ext., County Director or 4-H Faculty
- 4-H Livestock Volunteer from Livestock

#### Small Animal Sifting Committee

- Veterinarian (hired by SJC Fair)
- Livestock Auction Chair(s)
- Poultry Superintendent
- Rabbit & Cavy Superintendent
- WSU Ext., County Director or 4-H Faculty
- 4-H Livestock Volunteer from Small Animal

The purpose of the *Sifting Committee* is to review all market animals at the San Juan County Fair ensuring that the rules established by San Juan County Fair, 4-H, LMAAC, WSU, WSDA and USDA are followed to the best of the Sifting Committee's ability. Criteria for evaluation, will include but not limited to, health; medications; age; proper castration of wethers, swine and steers; weight; animal unruliness. The *Sifting Committee* will approve all animals for sale at auction. Any animal called into question will not be allowed entry into the fair until the *Sifting Committee* is given the appropriate time and resources to evaluate the animal and records. The committee reserves the right to disqualify an exhibitor from the Fair and 4-H auction for cause. Committee members must be knowledgeable of the rules and committed to following established rules without exception or preferential treatment of exhibitors.

The Sifting Committee will provide a *Sifting Checklist* for each species for entrance into the Livestock Market Animal Auction for each species including:

- Intent to Sell form submit at early weigh-in OR mail to WSU County Extension office, post-marked before June 1st
- Livestock Market Animal Auction Committee Memorandum– submit at early weigh-in or mail to WSU County Extension office, post-marked before June 1st
- Producer Affidavit and Quality Assurance Form (C1055E "pork", C1054E "beef", C1052E "lamb" C1051E "goat") turned in at final weigh-in to Auction Chairperson see Fair schedule for timing.
- Official Sifting Committee Weight– collected by sifting committee at final weigh-in, Tuesday before Fair turned in at final weigh-in to Auction Chairperson see Fair schedule for timing.

Each seller must have a completed *Sifting Checklist* signed by the Livestock Superintendent (Poultry Superintendent and/or Rabbit & Cavy Superintendent for small animal) and Auction Chairman. The completed and signed *Sifting Checklist* will act as certification that the animal meets the Market Class Eligibility and will proceed to judging at the fair.

Livestock Market Animal Auction Committee has made every effort to make rules and regulations definite and clear. All exhibitors, parents/guardians and club leaders are responsible for the content included in the current







year Fair Premium Book and the content of this document. The committee reserves the right to disqualify an exhibitor from the Fair and auction for cause. Questions about any of the rules or guidelines should first be directed to the to the LMAAC Chairperson(s). If an exhibitor, parent, or other volunteer has a grievance at the San Juan County Fair, they must follow the 4-H Resolution Procedures as outlined in the Fair Premium Book.

#### Eligibility for Auction:

1. Only market stock in official 4-H projects is eligible. Each exhibitor must be enrolled in 4-H and be actively caring for the animal(s) exhibited as a 4-H project. 4-H members must be enrolled as a member of San Juan County 4-H. Each 4-H member must follow the rules and regulations of 4-H, the San Juan County Fair and the San Juan County Livestock Market Animal Auction Committee. LMAAC reserves the right to review all actions and behavior of exhibitors and to disqualify the exhibitor from the auction sale for cause including a violation of General Fair or 4-H rules.

2. To be eligible for the auction sale, a certificate of *INTENT TO SELL* must be completed to be eligible for the sale. Forms must be completed at the *EARLY WEIGH-IN DAY* for beef, lamb, swine, and meat goats. If the exhibitor is granted an exception to attend the mandatory weigh-in from the LMAAC Chairman, all forms must be mailed, faxed or emailed to the WSU Extension office on or before the appropriate due date for each project. Poultry, eggs and rabbit intent to sell forms are due on the July enrollment date. *INTENT TO SELL* forms must be mailed, faxed or emailed to the WSU Extension office on or before the appropriate due date for each project. Copies of "Intent to Sell" certificates are available from the San Juan County Extension office, the San County Fair office, and animal project leaders, or SJC 4-H Extension website.

3. A Livestock Animal Auction Committee *MEMORANDUM OF UNDERSTANDING* must be turned in with the *INTENT TO SELL*. 4-H exhibitor, parent or guardian and 4-H club leader must sign this form. The intent of the *Memorandum* is informational and outlines the criteria (*Sifting Checklist*) used by the sifting committee to approve an animal for sale at auction.

4. Exhibitors must turn in the following completed forms specific to the species offered for auction to the LMAAC Chairperson(s) on the Tuesday of fair at final weigh-in:

5. Producer Affidavit

a. Producer Affidavit and Quality Assurance Form (C105\_E)

6. All health records required to be maintained by 4-H exhibitor for the duration of the project ownership.

7. The Fair Veterinarian (Hired by San Juan County Fair) will inspect all classes of livestock and poultry (including horses, pet animals, pigeons, ducks, geese and turkeys), before they are unloaded, for infection or contagious diseases and ectoparasites. Exhibitors should be aware that ringworm, warts, pinkeye, strangles, contagious eczema, scabies, lice, mites, ticks, foot rot and fleas fall into this category. Decisions of the Veterinarian are final.

8. The Fair Veterinarian will be on the fairgrounds at specified days and times. Check with the department superintendent.

9. Showing Horned Animals: Refer to 4-H State Program Policy EM0758E.

a. All Market steers must be polled or dehorned; healed or re-growth must not extend more than two inches from the hairline. Horned breeding animals must have the horn tips covered as a safety precaution.







- b. Horned, non-dairy goats or sheep may be exhibited in 4-H showmanship classes where animals are not exchanged between youth in the show ring. For a horned animal to be exhibited it must have its horn tips covered. If the sheep or non-dairy goat has scurs (horn regrowth), these scurs cannot exceed 1" in length without the horn tips being covered. Non-dairy horned goats and sheep may be shown in market and breeding classes but they must have horn tips covered as a safety precaution. A county may implement a more restrictive policy but not a less restrictive policy regarding the exhibition of horned sheep and goats.
- c. No dairy animals with horns are permitted except in the Junior Heifer Calf class. The definition of horns includes "scurs," "nubbing," or "stubs" that extend more than one inch beyond the skin.
- d. No horned dairy goat animals are allowed.

10. 4-H exhibitors will compete separately in the market classes in their species. The judge will designate one (1) Grand Champion and one (1) Reserve Champion for each species for 4-H respectively followed by the placing of each blue ribbon and red ribbon animal in each class in each species for 4-H respectively. The LMAAC shall determine the sale order of all other animals in each species. All decisions and placing by the judge and the committee are final.

11. All 4-H Livestock Market Animal Auction animals must meet the ownership date requirement. Date of ownership in as follows: Market Beef – March 1st. Swine, lambs and meat goats –June 1st. Poultry and rabbit ownership dates are 45 days before fair.


12. All sheep and goats entered in the San Juan County 4-H Market Livestock Animal Auction at the San Juan County Fair shall be identified as per the *USDA-APHIS Scrapie Mandatory Identification Program.* 

13. No cryptorchid male animals for market beef, swine, lamb or goat are allowed at auction.

14. 4-H members are to educate themselves on the Quality Assurance program for market beef, swine, lamb, meat goat, Pullet, laying hen, duck and rabbit projects. Club leaders will provide materials to their members or can be acquired from the WSU Extension Office.

#### 15. Market Class Standards including minimum required weight and maximum weight for auction pricing:

- MARKET BEEF: 950 lbs. minimum with no maximum. Market Beef may be heifers or steers. Desirable age of steers is less than 24 months.
- Alternative Beef Breeds: 700 lbs. minimum and 1000 lbs. maximum. Defined as Dexter or Lowline Angus or other recognized small alternative beef animal. It must be no younger than 18 months and no older than 30 months.
- MARKET LAMBS: 85 lbs. minimum and 160 lbs. maximum. Market lambs may be ewes or wethers born on or after December 1<sup>st</sup> of the year prior to fair exhibit year. No permanent teeth may be present. To qualify for the sale and all lamb must be slick shorn 7 days prior to final weigh in or wool must be less than ¼".
- MARKET SWINE: 200 lbs. minimum and 300 lbs. maximum. Market hogs may be gilts or barrows born on or after January 1<sup>st</sup> of the current fair exhibit year.
- MEAT GOATS: 70 lbs. minimum and 120 lbs. maximum. Meat goats may be wethers or does born on or after December 1 of prior fair year. A meat goat will be defined to be at least 50% of the following meat breeds: Boer, Genemaster, Kiko, Kinder, Mytonic, Savanna, Spanish, Tennessee Meat Goat, Texmaster, Rangeland, Kalahari, Black Bengal and Verta. No permanent teeth may be present. Goats will be graded on weight, muscle tone, and overall condition.







- CHICKENS: 3 lbs. minimum with no maximum and must not be over 9 weeks of age. Sold as a Trio of broilers of the same breed.
- **RABBITS: 3 lbs. minimum and 5.5 lbs. maximum.** Market rabbits must not be over 10 weeks of age. Sold as a trio or fryers of the same meat breed
- **PHEASANTS: 1 lb. minimum and 3 lbs. maximum.** and must not be over 18 weeks of age. Sold as a trio or broilers of the same meat breed

• **TURKEY: 14 lb. minimum and 30 lbs. maximum** and must not be over 24 weeks of age. Sold as a single turkey.

• **PULLET Production Layers: no minimum weight sold by lot.** Must be between 4 and 7 months of age. Sold as trio of same breed large fowl (duck or chicken) known for its high egg production.

• Alternative Market Animal Project: In an effort to encourage alternative animal projects, please submit a written proposal of appropriate eligibility requirements to the LMAAC prior to project commencement for consent/approval (examples could be: Quail, Squab, Heritage Breed Turkey, Ostrich etc.)

#### Auction Entry Regulations:

- Only animals receiving a Grand Blue, Reserve Blue, Blue or Red Danish are eligible for sale at auction. White ribbon animals will *not* be allowed in the auction and may be sold by private treaty.
- 2. An exhibitor may enter one animal from Large animal (Market Beef, Market Swine, Market Lamb, Meat Goat,) and one exhibit from small animal (trio of layer pullets/ducks, broilers, turkey, pheasants, dozen eggs, or Meat Pen of 3 rabbits). An exhibitor may enter one or two Small Animal (any combination of 2 Small Animal department market products listed above). To qualify for two products, the exhibitor would need to satisfy club requirements for each animal.
- 3. Exhibitors *may not* withdraw their exhibits from the fair or auction after the final weigh- in on the Wednesday before Fair.
- 4. Exhibitors and/or others may not buy animals for return to the seller. An exhibitor cannot show auctioned animals at other fairs and/or sales.
- 5. No Animal will be sold without all of the required forms including *Intent to Sell* and signed *Memorandum of Understanding*.
- 6. Sellers of market beef at the final weigh-in must complete and hand in a hauling slip and bill of sale. Seller is required to be present at brand inspection by Washington State Brand Inspector.

#### Auction Tags:

Large animals must be tagged, banded, or tattooed prior to the fair. Tags will be available at the Spring weigh-in and Livestock Market Animal Auction Committee welcoming and information meeting. Large animals should be tagged before final weigh-in or during weigh-in. SWINE TAGS

#### Weigh-in:

- Mandatory Early weigh-in will be held prior to June 15<sup>th</sup> of the given year. All beef, swine, lamb and meat goats are required to be weighed and tagged.
- 2. Sellers must be present at the early and final weigh-in to bring their animals to the scales. NO PROXIES ALLOWED WITHOUT PRIOR LMAAC CHAIRPERSON APPROVAL IN WRITING. EARLY WEIGH IN IS MANDATORY UNLESS PRIOR APPROVAL BY LMAAC CHAIRPERSON IN WRITING.
- 3. Final weigh-in will be Wednesday prior to the start of the fair. Order of species will rotate from year to year, determined by the LMAAC. Market livestock, poultry and rabbit that do not meet minimum weights







for sale at the Market Auction will be automatically entered into a feeder class listed under each department.

- 4. No animal will be weighed at the final weigh-in without a completed Market Health Record.
- 5. At the final weigh-in, sellers of market beef must complete and hand in a hauling slip and bill of sale to the LMAAC Chairperson. Seller is required to be present at brand inspection by Washington State Brand Inspector.
- 6. Scales used to weigh the animals will be inspected each year and accepted by the State of Washington.

#### Auction Regulations:

- 1. All market livestock; beef, swine, lamb, meat goat, poultry and rabbit entries must be properly finished at the time of sale. Livestock, poultry and rabbit entries judged unsuitable by the Sifting Committee or exhibitors that do not follow stated LMAAC rules for market will not be sold at the auction.
- 2. The LMAAC together with the judge shall determine the sale order of all auction animals in each type class. Large market animals, small market animals and eggs of 4-H exhibitors will sell together. The order of the sale of all market animals and eggs start with the Reserve Champions of all the species followed by the Grand Champions, then the Blue Ribbons (in order of placing by the judge) and lastly, the Red Ribbons (in the order of placing by the judge).

1. All sale lots will include large animal, small animal and eggs. The auction order will be as follows: 1.Reserve Champions Market Class- Large animal, small animal then eggs

- 2. Grand Champion Market Class Large Animal, small animal then eggs
- 3. High Blue Market Class Large animal, small animal then eggs
- 4. 2<sup>nd</sup> Blue Market Class Large animal, small animal then eggs
- 5. 3<sup>rd</sup> Blue Market Class Large animal, small animal then eggs
- 6. All Remaining Blue Market Class Large animal, small animal then eggs
- 7. High Red Market Class Large animal, small animal then eggs
- 8. 2<sup>nd</sup> Red Market Class Large animal, small animal then eggs
- 9. 3<sup>rd</sup> Red Market Class Large animal, small animal then eggs
- 10. All Remaining Red Market Class Large animal, small animal then eggs
- Sellers *must be present* to bring their animal(s) into the auction ring or it will not be sold. NO PROXIES
   ALLOWED. An exemption may be made for high school seniors leaving for college during the dates of
   the auction. A letter must be mailed to LMAAC Chairperson(s) prior to August 1<sup>st</sup> for APPROVAL of the
   LMAAC.
- 4. All weighed animals will be sold by the pound. Poultry, rabbits and eggs will be by lot.
- 5. All animals that weigh more than the maximum set by the **Market Class Standards** (see above) will be sold for the maximum weight of the market class and not the actual animal weight. Exception for market beef that has no maximum weight and will be sold by actual weight.
- 6. This is a terminal auction for all animals sold at San Juan County 4-H Livestock Market Animal Auction. If a buyer does not want the animal to be terminated, the buyer must request an exception in writing from the LMAAC Chairperson by 5pm the day of the auction and sale for approval. Exception for pullets (laying hens and ducks). All sales are final.
- 7. USDA requirements for withdrawal of feed additives and medications shall be followed. If the animal is condemned in the slaughter process for violation of these USDA requirements, it is the seller's responsibility to absorb the loss.

#### Auction Sale Payments to Seller:

1. A fee of .04% of the gross sale will be deducted from each animal. The fee will include the Washington State Brand Inspector fee and check off fee for all beef, hog and lamb.







- 2. Proceeds of the sale will be distributed to exhibitors or their assignors after payment has been received from the buyer. No payments will be made to the sellers/exhibitor until the treasurer has collected all proceeds of the sale.
- 3. All sales not paid in full at time of sale will be assessed a 10% buyer's premium unless pre-approved by LMAAC treasurer prior to start of auction. Cash, check and credit cards will be accepted as a form of payment.

#### Seller's Responsibilities:

- 1. Each exhibitor/seller assumes the responsibility for securing at least three (3) potential buyers/bidders for each animal to be sold.
- 2. Exhibitors/sellers of market steers must provide buyers with rope halters, which may or may not be returned to the exhibitor. This halter must be left on the steer in the barn.
- 3. Rabbit, Poultry, Pullet and egg sellers must contact buyer at time of sale or later to arrange delivery of live or processed animals or eggs. The seller must be prepared to slaughter, process and wrap rabbit or poultry, at the request of the buyer.
- 4. ALL EXHIBITORS/SELLERS ARE REQUIRED TO CARE FOR THEIR MARKET ANIMAL UNTIL THE ANIMAL LEAVES THE FAIRGROUNDS OR UNTIL LIVESTOCK RELEASE TIME ON SUNDAY.
- 5. Each Seller is responsible to recognize and appreciate the buyer by writing a letter expressing his/her appreciation to the buyer for participating in the auction and purchase of his/her animal. Club leaders must witness and notify LMAAC Treasurer that the seller has written a thank you to the buyer(s).
- 6. Exception: poultry, rabbits and dozen eggs will deliver poultry or rabbits to buyer alive or arrangements will be made to clean and dress poultry or rabbits. Seller will make arrangements for delivery of a fresh dozen eggs to the buyer.

#### Livestock Market Animal Auction Responsibilities:

1. The LMAAC will be responsible to provide each buyer with written cutting and wrapping choices for processing of purchased animals.

#### Buyer's Responsibilities:

- 1. Anyone wanting to purchase any of the market animals may do so by oral bid or proxy.
- 2. All sales are final.
- 3. This is a terminal auction for all animals sold at San Juan County 4-H Livestock Market Animal Auction. If a buyer does not want the animal to be terminated, the buyer must request an exception in writing from the LMAAC Chairperson by 5pm the day of the auction and sale for approval. Note exception for pullet and egg purchases under seller's responsibilities 6.
- 4. All animals sold at auction will go to a designated USDA approved slaughter facility. When a buyer requests the animal be processed for his own use, he/she takes possession of the processed carcass at the packinghouse. The cost of slaughter, processing and wrapping is the buyer's responsibility. If a buyer does not want the animal to be slaughtered, the buyer must request an exception from the LMAAC. Chairperson for approval. Exception for pullets (laying hens and ducks).
- 5. Buyers may indicate at the time of purchase that they wish to "turn back" the purchased animal. The turned back animal will then be resold automatically at the Turn Back Auction at the end of the livestock auction. In this case, the buyer pays the full bid amount for the animal. The turn back buyer pays the Turn Back Auction bid amount for the animal. In the event that the Turn Back Auction bid price is higher that the "Auction" price, the seller will receive the greater of the two bid amounts.
- Proceeds from the Turn Back Auction and any late payment fees will be deposited in the 4-H LMAAC Fund and used to support the cost of auction, hauling, slaughter, delivery, SJC 4-H member scholarships, market animal showmanship grooming equipment & supplies, youth recognition & awards,







barn tools, auction supplies & equipment, market animal auction educational materials, stalls/panels equipment, advertising & marketing and auction promotion and any other uses approved by the LMAAC.

7. All buyers should pre-register and receive a bidding number prior to auction.

# **4-H STILL LIFE AUCTION**

Date: Saturday of the Fair from 11:00 AM - 6:00 PM Location: Marie Boe Building Superintendent: Kathy Babbitt Rules, eligibility and sale conditions:

- 1. **Deadline for silent auction registration: 6:00 PM on Friday** of the Fair week in the Marie Boe Building.4-H exhibitors must fully complete the registration form clearly listing the item to be auctioned and the computerized number of the auctioned item. Minimum bid and bid increments.
- 2. 4-H exhibitors may enter a maximum of 3 items. These items may be from Departments 10 through 28 and must have received a blue or red ribbon.
- 3. Food items (except food preservation items) offered for auction must be baked, such as breads, cakes, cookies, brownies, or fruit pies. You may not sell creamed items (including creamed pies and cheesecakes) or any other food item requiring refrigeration. Disposable containers must be used on all food items auctioned, as the containers will not be returned to you. All food items must be covered. All baked items and fresh floral arrangements are baked fresh to be delivered subsequent to the auction. It's the 4-H'er's responsibility to arrange a delivery date with the buyer either at Fair or within a two week period after fair by a phone call or email.
- 4. A post auction packet will be sent to the 4-H'er with the proceeds, stamped addressed thank you cards, samples of thank you cards. It is the 4-H participants job to get these thank you notes out within a week of receiving. 4-H Coordinator in collaboration with Leader Council Treasurer will do random check-ins with buyers to ensure thank you notes and goods purchased where received in a timely manner.
- 5. All items to be auctioned need to be in the Marie Boe 4-H Building by Fair entry day, see schedule for deadlines.
- 6. Items to be auctioned must be accompanied by the 3x5 card provided at the time of registration. It must be completely and legibly filled out with the name of 4-H'er, a description of the item, and if a baked good, the quantity to be auctioned: three-dozen oatmeal apple cookies, for example. Also complete the section on why you entered the item and why a person should buy it.
- 7. 4-H members are not required to be present during the silent auction, but their presence is encouraged to enhance the proceedings. If you choose to be present, appropriate 4-H attire is required. (see 4-H dress code in general rules)
- 8. Participating 4-H'ers must show proof to the club leader that thank-you notes have been written and sent to the buyer before sale checks are sent out. The club leader will notify the Leaders Council treasurer.
- 9. Still Life Clubs may auction off one club project as a club fundraiser. The club project can include multiple items; a cake a month for six months or a baby's sleeping ensemble, for example. The auctioned item must be related to the club's department project(s).
- 10. 100% of the proceeds will go to the participating 4-H'er or club..
- 11. All participants are encouraged to secure their own buyers by inviting friends, relatives and community businessmen to participate at the silent auction.
- 12. The 4-H Still Life Auction committee is not responsible for lost or damaged items.
- 13. The 4-H Leaders Council Still Life Committee reserves the right to accept or reject items submitted for auction and interpret the rules above.

### **4-H RESOLUTION PROCEDURES AT THE SAN JUAN COUNTY FAIR**







# If an Exhibitor, Parent or other Volunteer has a grievance at the San Juan County Fair, they must follow the steps below to resolve the grievance:

• Prior to any grievance being filed the party or parties with any question or grievance are required to speak directly to the **Project Area Leader** for rule clarification and explanation.

• **Project leaders and/or Project Area Superintendent** must maintain objectivity in any grievance, while providing information on rules and circumstances regarding the specifics of the grievance.

• If the perception of objectivity is at question by the person reporting the grievance, the **Project** Leader/Superintendent is advised to include another Project Leader/Superintendent from another project area to participate in the **Grievance Action Steps** required by grievance.

• In the circumstance that the grievance involves actions or inactions by the **Project Leader**, **Project Area Superintendent or WSU employee**, a written grievance may be filed immediately and directly to **the Extension Office**, bypassing the **Grievance Action Steps**. **The Extension Office** is then required to present the written grievance to the Grievance Committee Chairman.

#### **Grievance Action Steps**

• The Exhibitor, Parent or other Volunteer with a grievance at the San Juan County Fair will meet with the **Project Leader** to discuss the grievance. The **Project Leader** will answer questions regarding the grievance by referring to the **Superintendent Notebook**<sup>\*\*</sup> or by directing the question or grievance to the 4-H Project Area Superintendent.

• The **Project Area Superintendent** follows the same procedure as the Project Leader with a greater degree of authority, resolving or directing the question or grievance on to the 4-H Extension Agent.

• The **4-H Extension Agent** follows the same procedure as the Project Leader and the 4-H Superintendent with a greater degree of authority and may decide to consult with other experts in the questioned area. Any action, inaction or waiver requested or directed by the State Program Director must be submitted in writing. A duplicate copy must be provided to all parties involved including the **San Juan County 4-H Leaders Council**: If none of the above Grievance Action Steps satisfies the question or grievance, a written question or a written grievance will be filed with the 4-H Extension Agent within 11 Fair open hours (10am to 9pm) of the action causing the question or grievance. The filing of the written question or grievance will be accompanied by a non-refundable \$50.00 fee, which will be deposited in the

**SJC Leaders Council General Fund:** Upon receipt of the written question or grievance and the \$50.00 filing fee, the 4-H Extension Agent will refer the matter to the Grievance Committee, which will be in contact daily. The Extension Office will appoint a Grievance Committee Chair that will arrange daily (Tuesday through Saturday) contact hours with Extension staff and other committee members (such as each evening of the Fair at 5:00). Contact hours will vary year-to-year based on grievance committee member availability. The Grievance Committee will then make a decision based <u>firstly</u> on rules, policy and procedure, and <u>secondly</u> on verbal reporting and/or evidence produced by the parties involved. The Grievance Committee or WSU Staff will provide a response to the griever within 11 Fair open hours (10 am to 9 pm) of the time the grievance was received by WSU Staff.

**4-H Extension Agent prior to the SJC Fair will appoint the Grievance Committee**: Grievance committee members cannot be Project Leaders or Project Superintendents of any 4-H Program. If







members of the grievance have any reason why they may not be an objective party to the incident, they must recuse themselves to maintain the objectivity of the committee.

\*\*Superintendent Notebook contains the Washington State Rulebook, the Project Books, the San Juan County Fair Premium Book and a list of all leaders, superintendents, and 4-H State officials related to the project area.

# San Juan County SPECIAL 4-H AWARDS AND ACKNOWLEDGMENTS and 4-H Leader Social

A positive relationship with the Fairgrounds is extremely important to maintain, we will conduct our Fair debrief which will take place at least one week after Fair at the next scheduled Leaders Council Meeting. It is extremely important that on Saturday and Sunday of Fair, each department fully cleans and returns their area better than they found it! Thank you!

#### JUDGING CONTEST AWARDS

#### **Rosette Awards for Judging Contests**

Presentation of the special Rosette Awards will be made to the first-place winners in the Junior, Intermediate and Senior divisions of each 4-H Judging Contest. Grand Champion Rosette sponsors TBD.

**HIGH POINT EXHIBITOR AWARD** Presentation to take place at 4-H Kick-Off, Volunteer Appreciation and Achievement Celebration - TBD

Achievement Celebration - TBD

#### OUTSTANDING ACHIEVEMENT AWARDS

**Harald Kjargaard Memorial Award:** The San Juan County 4-H Leaders Council sponsors this award. Awarded to San Juan County's "Outstanding" 4-H member. Nominations are to be made by 4-H leaders in the county. Winner receives a keeper plaque.

**San Juan County Leaders' Council Leadership Award:** Awarded to an "Outstanding" 4-H member practicing the highest quality of leadership over the entire 4-H year. Youth of any age division of 4-H can qualify. Nominations to be made by 4-H leaders in the county. Winner receives a keeper plaque.

**Best of Show Rosettes:** This Best of Show rosette will be given to the most outstanding exhibit of a department across all divisions at the discretion of the judge.

**Special Achievement Award Rosettes:** May be awarded at the discretion of the Judge for "Exceptional Effort" resulting in an exhibit of quality that is not the Grand Champion but shows skill or exceptional educational value.

#### Award of Merit

Award of Merit Rosette will be given to an outstanding exhibitor that merits special consideration. It will represent effort and result beyond the ordinary.

#### Grand and Reserve Champion 4-H Showmanship Rosettes

Sponsored by the San Juan County Fair Board - thank you! Rosettes will be awarded for each age level (Junior, Intermediate, and Senior) in all animal department showmanship events.

### EDUCATIONAL ACTIVITIES SUPPORT

- Applications are available May 1 of every year at the 4-H Office or at the WSU 4-H SJ County Extension web site. Must be submitted or postmarked to the Extension office by July 15 of each year.
- Please refer to the application for eligibility and instructions to apply.

#### Pierre Franklin 4-H Award of Merit







The San Juan County Leader's Council awards up to \$1000 per year. Sponsored by the Franklin family and the San Juan County Livestock Market Animal Auction Committee.

#### Keys Family 4-H Award of Merit

The San Juan County Leader's Council awards up to \$500 per year. Sponsored by the Keys Family Trust.

# **4-H SELF-DETERMINED PROJECTS**

#### **Rules:**

- Each exhibitor must be enrolled in the appropriate Self-Determined Project by the enrollment deadlines.
- If a Club is not available with the project focus, the youth may work with a Project or Resource Leader to plan for the exhibit. This could be a parent, teacher, or other adult.
- Within a Club, a "Self-Determined 4-H Project" should reflect individual endeavor beyond the scope of typical project work within this club. The exhibit may be the actual product of the project (e.g. rebuilt diesel engine Mechanical Science exhibit), or may be a visual presentation of the work done (e.g., photos of steps in cleaning oil from waterfowl, and accompanying information Environmental Stewardship)
- See the State Fair Premium Book for details on entry for Self-determined projects.

# 4-H CONTESTS AND STILL LIFE PROJECTS DEPARTMENTS 1-27

### **DEPARTMENT 1: 4-H DEMONSTRATIONS**

**Date:** Thursday at 3pm or Friday at 4pm of Fair Week until all demonstrations are complete **Location:** Poultry Tent

Points Allowed: Blue-50 Red-30 White-20

- To compete in the demonstration contest at the Fair (Class B), Fair Entry sign-up is encouraged or come to the Marie Boe 4-H Building during the week of the Fair, and sign up for your time slot Tuesday or Wednesday 10-4pm prior to Fair.
- Rosette ribbons will be awarded to both team members.

#### CLASS A: Island Contest

Preliminary contests are held on each island prior to the County Fair. Premiums are paid for placing at the individual island contests. High blue ribbon recipients in the Junior, Intermediate and Senior Divisions are eligible to compete at the County Fair Contest. Mixed age teams are judged in the age category of the oldest team member. If a team competes, each team member will receive a ribbon and the full premium earned by team effort. 4-H members are required to give one demonstration but may give a demonstration in any or all the projects they are enrolled in.

#### CLASS B: Contest at the Fair

High Blue ribbon winners from the island contests are eligible to compete at the San Juan County Fair (each island has its own criteria to decide who will represent their island). The contest at the Fair is for trophies, ribbons and fame. All blue ribbon winners in the Junior, Intermediate or Senior Divisions are eligible to compete at the State Fair with the sanction of the 4-H Extension Office. Please read all State Fair eligibility rules and regulations for details. If time allows, Cloverbud members may present their demonstrations for a participation ribbon (comments only on the scorecard) at the end of the contest.

The following lots apply to Class A and B Lot 0. Cloverbud Lot 1. Junior Lot 2. Intermediate Lot 3. Senior







### **DEPARTMENT 2: 4-H EDUCATIONAL BOOTH DISPLAY**

#### Location: Marie Boe 4-H Building

Points Allowed: Blue-50 Red-30 White-20

Each display has a 4'x4' table and wall space area for their educational booth in the 4-H building. Members
must do all work - Adults may act only as advisors.

#### CLASS A: 4-H Educational Display

(Use Lot 1) The Educational Booth, like the educational poster, imparts learning at a glance. A Club or youth will choose a topic about their project and put together a booth to teach the public about their topic.

- Basis for scoring:
- 1. Attracts attention 25 points
- 2. Conveys a message simply and quickly 30 points
- 3. Suitable, timely subject 20 points
- 4. Effective title: short, catchy 10 points
- 5. Neat, well-constructed 15 points

#### CLASS B: 4-H Club Informational Display

(Use Lot 1) A Club can enter a visual display that informs the public about their specific Club. This display will teach the public about your members, leaders, activities, community service, achievements and/or learning. This Class focuses on in-depth learning to teach the public about what 4-H is all about and what your Club does throughout the year.

Basis for scoring:

- 1. Meaningful presentation 25 points
- 2. Encourages study, holds interest 30 points
- 3. The 4-H Mission is represented 20 points
- 4. Shows involvement -10 points
- 5. Neat, well-constructed 15 points
- Lot 1 will apply to Classes A & B. Club Leader enters under their name. Individual members do not enter if done by a group.

# **DEPARTMENT 3: 4-H INTERACTIVE DISPLAY**

**Location:** This event will be judged on the Fairgrounds on Friday of Fair week. See the 4-H bulletin board near the entrance of the Marie Boe 4-H Building for details.

Points Allowed: Blue-80 Red-60 White-40

 Members must sign up for a specific time slot. Please come to the 4-H building by Wednesday noon to select your time to present.

The aim is to demonstrate growth in life skills accomplished in a project area or activity during the 4-H year. Judges will evaluate how you communicate the progress made and how you use three-dimensional, multi-media to do so. Judges and/or audience may question presenter(s) during the presentation. This display needs to show how 4-H contributes to education for better living. No part of this display can be entered as a separate exhibit under another lot number. A club, an individual, or a group can enter this contest. This display may be exhibited anywhere on the Fairgrounds. Leaders may only advise members.

Basis for scoring:

1. Makes a statement with a short, catchy title or phrase - 10 points

2. Attracts attention - 20 points

- 3. Encourages study, holds interest 10 points
- 4. Creative, three dimensional presentation 15 points
- 5. Documents life skill development 20 points
- 6. Eye contact, Poise, Presentation Skills -25 points







CLASS A: Individual Lot 0. Cloverbud Lot 1. Junior Lot 2. Intermediate Lot 3. Senior

CLASS B: Club Lot 1. Club/Group

# DEPARTMENT 4: 4-H EDUCATIONAL DISPLAYS AND POSTERS

**Location:** Posters are displayed throughout the Fairgrounds and in the Marie Boe 4-H Building **Points Allowed:** Blue-30 Red-20 White-10

#### **Rules and Instructions:**

- Individual 4-H members are encouraged to enter in their 4-H project areas. Exhibits may show any topic of an educational or 4-H promotional nature. A member may enter one entry per project area. <u>If entering</u> more than one item in a class, each item must be entered on a separate line on the 4-H Entry Form.
- Posters must be a minimum 14x22 and a maximum of 22x28 inches, and may not include copyrighted illustrations or cartoons. The tri-fold display board shall not be more than 36 inches tall. The center panel shall be no larger than 24 inches wide and the two side panels shall be no larger than 12 inches wide.
- All work must be done by the member. Adults can only give suggestions and advise.
- Demonstration Posters will NOT be accepted as Ed Posters.
- It is recommended that display posters can be read from a distance of 10 feet.
- Exhibitor's name must be put on back of their entry. Please use the 4-H Animal/Still Life Entry form in this premium book for each display item entered.
- Arrangements should be made to deliver entries to the Marie Boe 4-H Building on the Fairgrounds on Entry Day TBD August 5-9th (except Foods, Table Setting and Horticulture, which are due on August 13th at noon). If submitting, on Lopez, Orcas or Shaw location details to be shared for the same time frame. They may also be delivered to the Extension Office anytime prior to the selected entry date. All exhibits must be submitted properly tagged prior to entering. Entries will not be accepted after selected entry day.
- Posters may be picked up for displaying in the barns on Tuesday of Fair week from the Marie Boe 4-H Building when available.
- Informational value is enhanced by: presenting accurate, timely, concise information by way of a clear brief message that is important and appropriate. Design is enhanced by one main idea, shows creativity and educational value. The entry should present a neat, simple and orderly appearance.
- Entries that do not meet the requirements will receive a participation ribbon with no premium money.
- Please refer to scorecard # C0679.

#### **Educational Displays**

CLASS A: Posters, 14" x 22" minimum	The following lots apply for Classes A through E
CLASS B: Chart or Graph Posters, 14" x 22" minimum	Lot 0. Cloverbud
CLASS C: Mobile	Lot 1. Junior
CLASS D: Tri-fold display (see measurements above)	Lot 2. Intermediate
NOTES: * Archery Poster, See Dept. 9.	Lot 3. Senior







### **DEPARTMENT 5: 4-H ROUND ROBIN**

#### Location: 4-H Arena

Grand Champion Rosette winners in Horse, Beef, Llama, Alpaca, Swine, Sheep, Dairy Goat, Pygmy Goat, Dairy Cattle, Dog, Cat, Poultry, Rabbit and Cavy are encouraged to be shown in either the Large or Small Round Robin category. Showmanship contests compete within their own age groups for over-all showmanship ability. Each contestant shows each of the animals exhibited by the other contestants. The equipment will be the same for all handlers of animals in competition in the Large or Small Round Robin. In case of a question of safety to officials, spectators or handlers, another animal may be substituted and to be decided by Project Leaders. If a 4-H animal is represented at the Fair, an animal of that kind shall be included in each level of the Round Robin.

The Large Animal Round Robin will include winners of Horse, Beef, Llama or Alpaca, Swine, Sheep, and Large Breed Goat Showmanship. The Small Animal Round Robin will include winners of Small Breed Goat, Rabbit, Dog, Cat, Poultry, and Cavy Showmanship. A competitor who qualifies in Large and Small animals may compete in both. A competitor who qualifies in two large or two small animals may choose which animal to enter. The animal not chosen may be represented by the Reserve Champion of this animal project (with her/his own animal). Please refer to the goat department for additional rules regarding small and large goat sizes.

The Judge assigns scores based on the criteria on the Round Robin scorecard. Study material can be found at the WSU Extension web site in the 4-H Youth program under leader and member resources.

All 4-H members are urged to show good sportsmanship by assisting contestants from other projects in learning to show the various animals. No premium points are awarded for this department nor do members need to include this on their Entry Forms. Superintendents for each contest should report the names of the participants and the results to the Extension staff when the competition is over.

### **DEPARTMENT 6: 4-H HERDSMANSHIP**

Location: All Animal Barns Herdsmanship hours: 10:00 AM-5:00 PM Points Allowed: Blue-100 Red-70 White-50

CLASS A: Herdsmanship

Lot 1. Barn

The herdsmanship contest is a Barn vs. Barn contest, and includes the horse barn. The winning barn will receive a banner that they can display at the following year's Fair. Scores will be tallied daily in the 4-H Building. Volunteers are allowed to review daily to make improvements. Parents, leaders and member's friends may NOT do herdsmanship work.

Basis for scoring:

- Stalls or cages (bedding, supplies, equipment) (25 points). Cleanliness, neatness, and arrangement will be considered. Water and feed containers are available. Tools are safely stored. The judged area will include half of the alley and half of the space between each group.
- General appearance of the exhibit animal (30 points). Animals should be healthy in appearance, clean, groomed, and secured in a safe manner and fed and watered as required.
- Exhibitors (30 points). At least one person on duty or no points allowed. You must wear ID nametags. It is acceptable in the small animal barns to have someone at an information booth for the public to ask







questions. This will count as being on duty. Exhibitors should be neat in appearance, show good attitude and conduct, be courteous and cooperative and show knowledge of the project. Skill and consideration must be shown in handling of the animals. No cell phone or electronic devices used while on duty.

• Display (15 points). A 4-H Regulation Stall card identifies each animal and exhibit. Cards and ribbons are neatly displayed. Simple, effective decorating of stalls is preferred. Educational effort will be noted.

# **DEPARTMENT 7: 4-H ANIMAL COSTUME EVENT**

Location: 4-H Main Arena Saturday at 4pm

This is a "Just for Fun" event so there are no premium points allotted. Participation ribbon awards courtesy of San Juan County Fair. Open to all 4-H and Open class youth. Youth and animals could enter as look a-likes or partners in a theme (ex. military theme, a fishing theme, nighttime etc.) 4-H Youth enter by signing up at the event. No pre-entry needed. Superintendent will provide 4-H office staff with the number of participants.

# **DEPARTMENT 8: 4-H PERFORMING ARTS**

**Location:** Judged contest will take place at the Fair Sunday from 2:00-3:30pm on the Main Stage. **Points Allowed:** Blue-100 Red- 80 White- 60

#### Rules:

- Performers are to supply their own equipment, costumes, music and instruments.
- One rosette ribbon will be awarded to group entries.
- Group performances require that each member of the group enter on the entry form.
- No primary members allowed in group entries that also have other Junior, Intermediate or Senior members.

### DANCE

Solo and group performances can be classical, folk, jazz, pop, etc., and include original and non-original choreography.

CLASS A: Solo Dance

- Lot 0. Cloverbud
- Lot 1. Junior
- Lot 2. Intermediate
- Lot 3. Senior
- CLASS AA: Dance-Small Ensemble (2-8 members) Lot 1. Group
- CLASS AAA: Dance-Large Ensemble (9+ Members) Lot 1. Group

CLASS B: Individual Dance with Props (ex. hula hoop, jump rope, stick dance etc.)

- Lot 0. Cloverbud
- Lot 1. Junior
- Lot 2. Intermediate
- Lot 3. Senior

CLASS BB: Group Dance with Props (ex. hula hoop, jump rope, stick dance, etc.)

Lot 1. Group dance with props

### MUSICAL

Solo and group performances may be classical, folk, jazz/blues, rock/pop, and other types, with original and non-original elements. CLASS C: Solo Instrumental Lot 0. Cloverbud Lot 1. Junior Lot 2. Intermediate Lot 3. Senior CLASS CC: Ensemble Instrumental Lot 1. Group CLASS D: Solo Singing Lot 0. Primary Lot 1. Junior Lot 2. Intermediate Lot 3. Senior CLASS DD: Group Singing Lot 1. Group

### DRAMATIZATION

CLASS G: Soliloquy/Oration/Solo Reading/Performance Lot 0. Cloverbud Lot 1. Junior





Lot 2. Intermediate Lot 3. Senior CLASS H: Play or skit CLASS I: Puppet Performance CLASS J: Poetry Performance The following applies to classes H-J Lot 0. Cloverbud Lot 1. Junior Lot 2. Intermediate Lot 3. Senior Lot 4. Group

#### **ORIGINAL PERFORMANCE**

A performance in any of the categories listed above, which is the creation of enrolled 4-Hers. Can be a composition, conducting, or choreography, which can be presented, at least in part, in a visual or audio recording.

CLASS K: Original performance by an individual Lot 0. Cloverbud Lot 1. Junior Lot 2. Intermediate Lot 3. Senior CLASS KK. Original group performance Lot 1. Group

### **DEPARTMENT 9: 4-H SHOOTING SPORTS**

#### ARCHERY SHOOT & BOW SAFETY

Location: Target Classes C through I will be judged at an off-site location (or several locations) prior to Fair. Time and Date: TBA

Points Allowed: Blue-30 Red-20 White-10

Posters to be entered at Fair no later than 8am Monday of Fair week. (see Dept. 4)

#### **Rules:**

1. Poster: To be eligible for premium points in Target Classes C through I, an exhibitor must exhibit an archery poster (all ages) or project record book (ages 11 – 19). Posters must follow the guidelines in Department 4, with the additional restriction that they may not have any 3-dimensional objects.

2. Target Shoots: Rules, target size, distances, and number of scoring and practice arrows will be determined by the County archery leaders before any competition takes place. The competitions may take place at a single location or on each island, depending on the needs of the various archery clubs. All equipment must be inspected by Range Officers prior to competition. Finger protection and arm guards are mandatory.

3. State Shoot Eligibility: Grand/Reserve or eligible age class. Alternatives determined by points and class standing. Age limits for State Shoot may be different than for archery club eligibility. State Shoot rules may be different than local rules.

CLASS A: Poster CLASS B: Project Record Book CLASS C: TARGET, Long or Recurve Bow CLASS D: TARGET, Compound Bow, no sights CLASS E: TARGET, Sighted Bow CLASS F: TARGET, Open Class CLASS G: 3-D TARGET, no sights CLASS H: 3-D TARGET, sighted CLASS I: 3-D TARGET, Open Class CLASS J: Archery Showmanship

- Open to members enrolled in a San Juan County 4-H Archery Project.
- To receive Premium points for participating in this contest, member must bring a safety poster to Fair and a target with member's name, age division, target size, and bow style.
- Scoring for showmanship is based upon member's shooting score (previously determined by club participation or contest); knowledge of archery history, equipment, terminology and safety rules, and general 4-H; and quality of target presentation to the Judge.







• The Archery Project Leader will provide the Archery Superintendent with a list of club members along with their shooting scores and shooting score percentages on the Tuesday of Fair.

Lot 1. Junior Lot 2. Intermediate Lot 3. Senior

## **DEPARTMENT 10: 4-H CLOTHING & ACTIVITIES**

Location: Marie Boe 4-H Building Points Allowed:

Class A-B: Blue-100 Red-80 White-60 Class C and I: Blue-30 Red-25 White-15 Class D and J: Blue-40 Red-30 White-20 Class E-F: Blue-50 Red-40 White-30

Class G and H: Blue-60 Red-50 White-40

- All items must have either a "care" label sewn into a seam or a 3x5 card with care instructions included. The pattern envelope and instruction sheet could accompany the garment. Children's sleepwear must be made from flame retardant fabric. Accessories may be sewn or woven. Any number of different garments may be entered under each skill level.
- Refer to State Fair rules and guidelines to participate in Class A & B. The member must contact Extension for all details, judge's information sheets and to enter these two classes.

#### CLASS A: 4-H Fashion Revue

#### CLASS B: Creative Consumer of Fashion

#### CLASS C: Skill level 1 garments:

Simple top, pants, shorts, skirts, knit tops, swimsuit cover-up, gym shorts, aprons, etc. (Pocket is OK; no waistband, zipper, buttonholes)

CLASS C1: **Sample book level 1**: 5 sample items that show progress in the level one skill areas: pocket, straight seam, curved seam, corner, hand-stitching, gathering.

#### CLASS D: Skill level 2 garments

Pants, shorts, skirts, vests, dresses (has one or more of the following: zipper, waistband, buttonholes, collars) CLASS D1: **Sample book level 2**: 5 sample

items that show progress in a level 2 skill area: zipper, waistband, buttonholes, collars, sleeves, ruffle.

#### CLASS E: Challenging fabrics

Garment made using plaids, satin.

#### CLASS F: Outdoor wear

Any item from the following list, made from outdoor fabric: jacket or coat, fitted skiwear, overalls, and sleeping bags.

#### CLASS G: Western wear

#### CLASS H: Tailoring

Must be wool or wool blend: coat, suit, jacket, or blazer, skirt, pants, dress, vest, and topcoat.

CLASS I: Sewn Clothing Accessories

#### Hats, scarves, purses, shoulder bags, slippers.

#### CLASS J: Felted garment or accessory

#### CLASS K: Other

The following lots apply to Class A - Class J.

- 0. Cloverbud
- 1. Junior
- 2. Intermediate
- 3. Senior







# DEPARTMENT 11: 4-H SEWN HOME DÉCOR

Location: Marie Boe 4-H Building

#### **Points Allowed:**

Class A-B: Blue-30 Red-20 White-15

- Class C-J: Blue-40 Red-30 White-20
- If a commercial pattern/kit is used, please include the package picture to compare with the finished item.
- Quilt entries should include the 4-H Quilt Entrant Questionnaire (C1065E) attached to their entry.

CLASS A: Room accessories: dresser scarf, table runner, pillow sham, other

CLASS B: Kitchen item: dish towels (hemmed), oven mitt, pot holder, other

- CLASS C: Small hand pieced or appliqué quilt project, tied or quilted
- CLASS D: Small whole cloth quilt project, hand or machine quilted
- CLASS E: Embellished Accent or "throw" pillows
- CLASS F: Matching dining sets-any combination of table runner, place mats, napkins, etc. (Set of 4)

CLASS G: Curtains or window treatment

CLASS H: Home Accessories

CLASS I: Small whole quilt project, sewn by a club or group with all ages included

(For CLASS I only: use Lot 1-Group/Club)

Class J: Other item not listed

The following lots apply to Classes A through H and J.

- Lot 0. Cloverbud
- Lot 1. Junior
- Lot 2. Intermediate
- Lot 3. Senio

### **DEPARTMENT 12: 4-H NEEDLECRAFT**

Location: The Marie Boe 4-H Building **Points Allowed:** 

Class A-P Blue-30 Red-25 White-15 Class Q-EE Blue-40 Red-30 White-20 Class FF-GG Blue-50 Red-40 White-30

• This department includes knitting and crocheting. Items that will be worn or used and washed will need to have a care label securely fastened or a 3x5 card with care instructions.

#### CLASS A: Knitted Potholder **CLASS B: Crocheted Potholder** CLASS C: Knitted Hat CLASS D: Crocheted Hat CLASS E: Knitted Scarf CLASS F: Crocheted Scarf CLASS G: Knitted Slippers CLASS H: Crocheted Slippers CLASS I: Knitted Dishrag CLASS J: Crocheted Dishrag CLASS K: Knitted Set of 3 coat hangers CLASS L: Crocheted Set of 3 coat hangers CLASS M: Knitted Baby booties CLASS N: Crocheted Baby booties

CLASS O: Knitted Baby hat CLASS P: Crocheted Baby hat CLASS Q: Knitted Raglan cardigan sweater CLASS R: Crocheted Raglan cardigan sweater CLASS S: Knitted Vest **CLASS T: Crocheted Vest** CLASS U: Knitted Sweater CLASS V: Crocheted Sweater CLASS W: Knitted Mittens CLASS X: Crocheted Mittens CLASS Y: Knitted Gloves CLASS Z: Crocheted Gloves CLASS AA: Knitted Baby layette CLASS BB: Crocheted Baby layette CLASS CC: Knitted Socks with turned heel CLASS DD: Crocheted Socks with turned heel







CLASS EE: Knitted Sampler CLASS FF: Any article of advanced knitting (large afghans, etc.) CLASS GG: Any article of advanced crocheting (large afghans, etc.)

The following lots apply to Class A – Class GG. Lot 0. Cloverbud Lot 1. Junior Lot 2. Intermediate Lot 3. Senior

# DEPARTMENT 13: 4-H SPINNING/WEAVING

Location: The Marie Boe 4-H Building Points Allowed: Class A & C: Blue-20 Red-15 White-10 Class B & E: Blue-40 Red-30 White-20 Class D: Blue-30 Red 20 White 15

#### SPINNING

Batts will be judged on uniformity of carding. Batts and skeins may be 100% wool, alpaca, llama, silk or a blending of fibers and/or color. Skeins should be tagged with information about the construction (E.g. made from roving, or hand-carded, or drum carded, or not carded).

CLASS A: Batts

- Lot 1. Hand carded batt
- Lot 2. Drum carded batt

CLASS B: Skeins

The exhibit shall be 10 yards long, in a 1-1/2 yard skein tied in 4 places. Skeins will be judged on uniformity of spin

- Lot 1. Single ply yarn
- Lot 2. Two ply yarn
- Lot 3. Loopy-novelty-texture

#### WEAVING

All weaving must be displayed with a weaving plan to include the following information:

- 1. Title and dimensions of weaving
- 2. Threads per inch
- 3. Warp width and length calculations
- 4. If loom operated pattern is used:
  - a. Pattern name
- b. Threading/tie-up/treadling
- 5. Scale colored drawing of weaving
- 6. Comments (E.g. why you chose to weave this piece, problems you experienced in the weaving process, how you feel about the finished weaving and weaving in general, etc.)
- 7. Sources: Teacher, books, videos, etc.

Skill levels are described as follows:

Level 1:

This level is for beginning weavers only. Two harness or hand manipulated plain weave not over 12 threads per inch (Note: this is very beginning weaving and experienced weavers should not be able to compete with beginning weavers at this level.)

Level 2:

a. Plain weaves with thought and planning given to color and/or texture.

b. 4-harness or hand manipulated simple pattern weave

Level 3:







4 or more harness or hand manipulated weave in a specific, complex technique (e.g. Tapestry, rya, bound weave, rep, overshot, etc.)

CLASS C: Weaving- skill level 1 CLASS D: Weaving-skill level 2 CLASS E: Weaving-skill level 3 The following lots apply to Class C through Class E. Lot 0. Cloverbud Lot 1. Junior Lot 2. Intermediate Lot 3. Senior

### **DEPARTMENT 14: 4-H FOODS**

Location: The Marie Boe 4-H Building Entry Day: Tuesday before Fair by 12 noon. Points Allowed:

Class A-E and H: Blue-25 Red-20 White-15 Class F and G: Blue-30 Red-25 White-20 Class J: Blue-100 Red-80 White-60 Class I: Blue-100 Red-80 White-60

**Rules**:

- All 4-H Foods are due Tuesday before the Fair (August 13th) to the Marie Boe Building by 12 noon.
- .One index card with the item name and recipe must accompany each exhibit. Your recipe card should be complete and legible, including oven temperature and baking time.
- No cream filled or chiffon pies, cream based, or uncooked products.
- Each exhibitor may enter an unlimited number of exhibits per class, but no two entries may be alike or from the same recipe.
- No alcoholic products are to be used in any entry.
- All entries are expected to be made from scratch, no mixes permitted.

CLASS A: Cookies, Enter 4 cookies CLASS B: Quick breads, Enter 1/4 loaf CLASS C: Candy, Enter 4 pieces CLASS D: Nutritious snack, Enter 4 items or 1 cup. CLASS E: Cakes, cupcakes, Enter 1/4 cake or 4 cupcakes CLASS F: Yeast breads, Enter 1/4 loaf, 4 rolls, biscuits, etc. CLASS G: Pies, pastries, Enter 1/4 pie or 4 items CLASS H: Other item not listed The following lots apply to Classes A-H. 0. Cloverbud 1. Junior 2. Intermediate 3. Senior

### FOOD ACTIVITIES

The purpose of this activity is to give 4-H youth enrolled in any of the Foods Projects, a judged experience in preparation. Recipes are required. Rules will comply with State requirements. Check with the 4-H Office for details, forms and score sheets. These contests will happen by special arrangement in a suitable kitchen and before an experienced judge. Youth must contact the Extension Office for arrangements by August 1st. A blue ribbon in an activity could qualify the exhibitor for the same State contest.

CLASS J: Foods Activities Choices







- Lot 1: Lunch on the Go
- Lot 2: Quick to Fix Meals
- Lot 3: Foods of the Pacific Northwest/Native Foods
- Lot 4: Foods for All Occasions
- Lot 5: Favorite Foods
- Lot 6: Bread Baking
- Lot 7: Food Preservation (no Primary members with hot water bath or pressure canning methods) Lot 8: Other

Class I: Cake Decorating Showcase:

Location: Main Building - Judged contest will take place Sunday of Fair, 1-2pm (60 min time slot) Eligibility:

Open to all San Juan County 4-H members in good standing (excluding Coverbuds)

- Lot 1: Junior
- Lot 2: Intermediate

Lot 3: Senior

Pre-registration is required on the Fair Entry deadline of July 25, 2024 in order to ensure adequate material is provided.

Materials:

The following items will be provided to each entry:

- o 28-inch foam cake dummies
- o White buttercream frosting in a container for a final frosting coat and any decorative piping
- o Piping bags
- o 1 Offset spatula
- o Paper cups for mixing frosting color
- o Plastic spoons to mix frosting color
- o Bench to smooth cake sides

The following items will be available for use by all entries:

- o Wide assortment of gel food coloring
- o Wide assortment of piping tips
- o Non-colored marzipan for creating figures
- What you may bring to the contest:
  - o Specialty piping tips
  - o Extra utensils
  - o Mixing bowls
  - o Homemade fondant
  - o Cookie cutters
  - o Edible decorations such as candies and nuts

Contest Details:

- Each entry will be presented with 2 8-inch foam cake dummies on a cake board.
- The foam cakes are used to provide consistency between all entrants with respect to size and level cakes
- Entrants must put final frosting layer on cake and decorate
- Cake must depict the theme of the challenge. "100 Years of San Juan County Fair"
- •All decorations on cake must be edible and created during the 60- minute time limit! However, you may bring candies, nuts and your own fondant for decorating.
- You will be expected to clean up your workspace when you finish your cake. Cleaning supplies will be supplied to complete the task.
- Judges will be roaming during the event evaluating teamwork, technique, theme representation, food safety practices and cleanliness, organization, etc.







• Proper food safety practices will be encouraged and included in evaluations by judges.

# **DEPARTMENT 15: 4-H FOOD PRESERVATION**

**Location:** The Marie Boe 4-H Building **Points allowed:** 

Classes A-D , also Class G-I: Blue-30 Red-20 White-15 Class E: Blue-40 Red-30 White-20

Class F: Blue-45 Red-35 White-25

#### Rules:

- Juniors are limited to Classes A-D, G, H & I.
- Cloverbud members may not enter hot water bath or pressure canning entries (WA State 4-H Rule), but may enter Classes D & H.
- Exhibits must include a 3x5 card with the recipe and complete canning instruction.
- Processing methods and times must follow current WSU and USDA recommendations. All water bath canning must follow either USDA or most recent Ball Blue Book recommendations. All pressure canning must follow USDA. USDA approves recipes and processing times listed by the National Center for Home Food Preservation. Youth may find this information at their website <a href="http://www.uga.edu/nchfp/">http://www.uga.edu/nchfp/</a>
- Each exhibitor may enter an unlimited number of exhibits, but no two alike or from the same recipe.
- Frozen products will not be accepted.
- Canned goods (including jelly) must be sealed in standard canning jars and sealed with ring lids. The ring must be removed. Canned or dried goods not in standard jars, or in soiled containers will be disqualified.
- All canned and dried exhibits must be labeled. Standard 4-H labels (C0803 and C0804) are available at the 4-H Office, or on entry day. The label should be placed on the product so viewing is not obstructed. Please leave your name off of the label until judging is complete. Indicate on labels for canned tomatoes if citric acid or lemon juice has been added, e.g. "1/4 tsp. Citric acid added."

#### No entries in colored jars will be accepted.

CLASS A: Canned fruits CLASS B: Jams, jellies, preserves, conserves and marmalades CLASS C: Pickles and relishes CLASS D: Dried foods CLASS E: Canned vegetables CLASS F: Canned meats, fish, poultry CLASS G: Syrups CLASS G: Syrups CLASS H: Mixes in a jar CLASS I: Other The following lots apply to Class A through Class I unless otherwise noted above in rules. Lot 0. Cloverbud Lot 1. Junior Lot 2. Intermediate Lot 3. Senior

### **DEPARTMENT 16: 4-H FOOD AS SCIENCE**

**Location:** The Marie Boe 4-H Building

Points Allowed: Blue-40 Red-35 White-25

Open to those 4-H members enrolled in a food project. Information presented should be accurate, concise, and easily read from a short distance (3-4 ft.) Displays should be on a tri-fold display board (Presentation







Board). The display should be 48 inches wide when unfolded. A display that educates the public is strongly recommended. Educational Display scorecard will be used to judge these entries.

CLASS A: Daily food needs/nutrition CLASS B: Nutrition and fitness CLASS C: Food preparation CLASS D: Food safety, preservation or storage CLASS E: Consumer food issues CLASS F: Food and nutrition around the world CLASS G: Food and nutrition jobs and careers CLASS H: Serving and etiquette The following lots apply to Class A through Class H. Lot 0. Cloverbud Lot 1. Junior Lot 2. Intermediate Lot 3. Senior

# **DEPARTMENT 17: 4-H TABLE DECORATING ARTS**

Location: The Marie Boe 4-H Building Entry Day: Tuesday before Fair by 12 noon. Points Allowed: Blue-50 Red-40 White-30 Rules:

- Open to members enrolled in any Foods Project.
- Alcoholic products or beverages are not allowed.
- Members will decorate a table area accommodating 2 place settings. Centerpieces and table favors are encouraged.
- A framed minimum 8x10 or maximum 11x17 menu (for upright display) is required giving a description of the menu and the planned occasion.
- Members must provide own table linens, dishes, and silverware. Do not bring expensive items, or items with sentimental value. Not responsible for breakage or theft. Marking items with your name is recommended.
- The exhibitor must do set-up of displays, with no adult involvement in the actual set up. Tuesday before Fair by 12 noon.
- Members will be judged on table setting criteria, neatness, food selection and creativity. Refer to scorecard C1076 and publication EM3443.

CLASS A: Seasons (Spring, Summer, Winter or Fall) CLASS B: Holiday CLASS C: Birthday CLASS D: Ethnic CLASS E: Other

The following lots apply to Class A through Class E. Lot 0. Cloverbud Lot 1. Junior Lot 2. Intermediate Lot 3. Senior

# **DEPARTMENT 18: 4-H CRAFTS AND APPLIED ARTS**

Location: The Marie Boe 4-H Building Points Allowed: Blue-40 Red-30 White-15

#### Rules:

- No more than 2 entries per class.
- If a commercial pattern/kit is used, please include the package picture to compare with the finished item.
- All fabric items must have a 3x5 card or care label included on the item with care instructions if it is an item that will be worn or washed.







- Items intended to be hung for display must have a hanging device securely attached.
- Decorated cakes must be whole. Cake forms may be used. Cupcakes or small items require 4 to enter.
- Novelty food items may be purchased kits for houses, etc., such as gingerbread house.

CLASS A: Christmas/Holiday Ornaments and Decorations

CLASS B: Felting- toys, animals and any other non-garment felted item

CLASS C: Dolls - porcelain, fabric, wood, etc.

CLASS D: Wood burning or Wood carving

Class E: Sculpted Art (pottery, ceramics, sculpted figures, plaster, clay, fimo, tiles, dinnerware, etc.)

CLASS F: Jewelry and hair accessories- non-beaded

CLASS G: Needle Art - includes plastic canvas, counted cross-stitch, needlepoint, stamped cross-stitch, crewel, and embroidery.

CLASS H: Leather craft

CLASS I: Paper craft - origami, paper twist, stamping, embossing, greeting cards, scrapbooking

CLASS J: Fabric - dyed, printed, etc.

CLASS K: Metal craft - tooled, etched, pounded, colored.

CLASS L: Glasswork – etched, stained glass, draped glass.

CLASS M: Decoupage

CLASS N: Latch hook (i.e. rugs, pillows and other home decor)

CLASS O: Embellished items (applied design) - decorated flowerpots, purchased bags, shirts, shoes, etc.

- CLASS P: Beadwork- jewelry and other beaded items
- CLASS Q: Dried Arrangements

CLASS R: Macramé

CLASS S: Models- automobile, airplane etc..

CLASS T: Weaving -basket, paper, fabric, etc.

CLASS U: Caning

CLASS V: Decorated Food Art – Cake must be whole. Enter 4 cupcakes or other small decorated items. CLASS W: Other not listed (one entry only)

The following lots apply to Class A through Class W.

- Lot 0. Cloverbud
- Lot 1. Junior
- Lot 2. Intermediate
- Lot 3. Senior

### **DEPARTMENT 19: 4-H Legos**

Location: The Marie Boe 4-H Building Points Allowed: Blue-40 Red-30 White-15

Regular or Duplo LEGOs may be used. Models are judged on stability, creativity, design, appearance, and appropriate level of difficulty. Include a written explanation of what the model is, why you chose to build it, what would you do different next time, what you plan to do with the model, and any other important information you would like the judges to know. LEGO models from scratch may include design plans as part of their display.

Class A: LEGO Model Built from a Kit

Lot A – Large Kit (1000+ pieces)

Lot B - Medium Kit (400-1000 pieces)

Lot C – Small Kit (101-399 pieces)

Lot D – Micro Kit (less than 100 pieces)

Class B: LEGO Model Built from Scratch (Judges may change the Lot # of entry as needed)

Lot A – Large Model

- Lot B Medium Model
- Lot C Small Model
- Lot D Micro Model Class

Class C: GO Community Build – Where's 4-H? Build a scene with at least ten (10) different 4-H activities going on. Create a "Search and Find" list of activities in the scene, to be displayed as a guide for fairgoers to find them.







The following lots apply to Class A through Class C.

- Lot 0. Cloverbud
- Lot 1. Junior
- Lot 2. Intermediate
- Lot 3. Senior

## DEPARTMENT 20: 4-H FINE ARTS

Location: The Marie Boe 4-H Building Points Allowed: Blue-40 Red-30 White-15 Rules:

No more than 2 entries per class.

• Items intended to be displayed by hanging must have a hanging device securely attached.

CLASS A: Line Drawing- rendering using a pencil, charcoal, crayons, markers and pen. CLASS B: Painting- oil, watercolor, acrylic, other brush art CLASS C: Art produced using chalk or oil pastels CLASS D: Cartooning CLASS E: Calligraphy (matted and framed as art) CLASS F: Art Prints- linoleum blocks, woodcuts, silkscreen, monoprint CLASS G: Mixed media CLASS G: Mixed media CLASS H: Other The following lots apply to Class A through Class H. Lot 0. Cloverbud Lot 1. Junior Lot 2. Intermediate Lot 3. Senior

# **DEPARTMENT 21: 4-H PHOTOGRAPHY**

Location: The Marie Boe 4-H Building Points Allowed: Classes A-Z: Blue-30 Red-20 White-10

Class ZZ: Blue-50 Red-40 White-30

Arrangements should be made to deliver entries to the Marie Boe 4-H Building on the Fairgrounds Sunday before Fair between 2:00 and 5:00. They may also be delivered to the Extension Office any time prior to Sunday. All exhibits must be submitted properly tagged prior to entering. Entries will not be accepted after 8 AM Monday of fair week.

#### Rules:

- Items are displayed by hanging and must have a hanging device securely attached. Mounting tabs or clear packing tape folded over will work.
- Entries must be firmly attached to the poster board or to the mat that frames the picture. Poster board mats are not accepted at State Fair. Attach with rubber cement, spray adhesive or adhesive mount. Margins should not exceed 2 1/2 inches. Un-mounted entries or glass-framed entries will get a participation award only.
- Multiple picture entries should be mounted on one piece of poster board, or they can be matted, with the exterior border not exceeding 2 1/2 inches. See digital imaging classes for specific instructions in mounting before and after pictures.
- Entries are limited to pictures taken during the current 4-H year.







- An exhibitor may enter a maximum of eight pictures in Classes A through LL. These "best shots" may be all in one Class, or spread out at will from any class, A-LL. All other classes will be only one picture per class except as stated under rules for that Class. List each photo separately when doing online Fair Entry registration.
- Minimum photo size for the San Juan County Fair is 4x6. Keep in mind that blue ribbon winners are eligible to enter the State Fair, but only the following sizes are eligible: 5x7, 8x10, 8x12, or 5x14. State Fair entry rules vary from county rules in several ways and should be followed to avoid being disqualified.
- Digital photos may be used in any class. Manipulation of any kind is not allowed except as stated in the Digital Imaging Classes X and Y only.
- Please refer to Scorecard # C0064 from WSU Extension Projects and Publications website.
- <u>IMPORTANT:</u> Write the following five items clearly on the back of your photo mat. If you do not include all five items your entry will lose 10 points. DO NOT INCLUDE YOUR NAME. If you include your name you will lose 10 points.
  - 1. Brand and Model of camera
  - 2. Digital or 35 mm film camera?
  - 3. Stop and exposure
  - 4. Commercial or self-printed?
  - 5. Year in project

#### **BLACK AND WHITE**

**CLASS A: People Picture CLASS B: Creature Picture** CLASS C: Landscape CLASS D: Marine scape **CLASS E: Building Picture CLASS F: Action Picture** CLASS G: Close-Up Picture **CLASS H: Flash Enhanced Picture CLASS I: Composition** Show one of the following: Depth of Field, Backlighting, Lines and Shapes (indicate on C0890) CLASS J: Sunrises/Sunsets CLASS K: Plants/Flowers CLASS L: Still Life in black and White CLASS M: Two Photographic Note Cards. Folded note cards with photo. Folded size of card minimum 4 inches by 6 inches, maximum folded size 5 inches by 7 inches. CLASS N: One Photo Bookmark. May or may not be laminated 2 x 6 inches. CLASS O: One Photo Ornament (does not have to be holiday themed). May be flat or 3 dimensional. Must have a hanger. Minimum 2 x 2 inches, maximum 5 x 5 inches. CLASS P: One Embellished Photo. A photo that has been embellished with jewels, glitter, etc. or natural decorative items (such as small shells, pressed flowers, etc.) COLOR **CLASS AA: People Picture** CLASS BB: Creature Picture CLASS CC: Landscape CLASS DD: Marine scape CLASS EE: Building Picture **CLASS FF: Action Picture** CLASS GG: Close-Up Picture CLASS HH: Flash Enhanced Picture **CLASS II: Composition** Show one of the following: Depth of Field, Backlighting, Lines and Shapes (indicate on C0890) CLASS JJ: Sunrises/Sunsets CLASS KK: Plants/Flowers







CLASS LL: Still Life in Color

CLASS MM: Two Photographic Note Cards. Folded note cards with photo. Folded size of card minimum 4 inches by 6 inches, maximum folded size 5 inches by 7 inches.

CLASS NN: One Photo Bookmark. May or may not be laminated 2 x 6 inches.

CLASS OO: One Photo Ornament (does not have to be holiday themed). May be flat or 3 dimensional. Must have a hanger. Minimum 2 x 2 inches, maximum 5 x 5 inches.

CLASS PP: One Embellished Photo. A photo that has been embellished with jewels, glitter, etc. or natural decorative items (such as small shells, pressed flowers, etc.)

#### SPECIAL CIRCUMSTANCES

CLASS QA: Black and White Enlargement. 5x7 or 8x10, any subject commercially printed.

CLASS QB: Color Enlargement. 5x7 or 8x10, any subject commercially printed.

CLASS QC: Black and White Darkroom Skills. 5x7 or 8x10, any subject from own negative and printing.

CLASS QD: Color Darkroom Skills. 5x7 or 8x10, any subject from own negative and printing.

CLASS QE: Special Effects. Double exposure, painting with light, etc.

#### **4-H PHOTO RECORD**

CLASS R: Photo Story

(Has a beginning, middle and an end) A minimum of 3 prints is required to report any subject giving an in-depth look at many aspects or facets of the subject. Up to 6 black and white or color photo pictures (each 4x6 inches or larger, up to 8x12 inches or 5x14 inches) that tell a story. Include a title. Will be judged on content and quality of photos.

CLASS S: Theme grouping picturing similar shapes, or using similar colors (i.e. shades of red.)

#### CLASS T: Photo Scrapbooking

One page entry per member. The page will be 8 1/2 x11 or 12x12 inches, one side only. Exhibit two to six pictures with journalizing and embellishments (i.e. stickers, die cuts, borders, etc.) Will be judged on content, creativity and design.

#### **4-H PHOTOJOURNALISM**

• Please see Scorecard # C1042 from Extension. All photos must be newsworthy. They must be captioned and include information on who, what, where, when and why in each caption. Photos may be black and

white or color. One entry allowed per class.

#### CLASS U: Photojournalism Photo

One enlargement size: 5x7, 8x10, 8x12, 4x12, or 5x14: matted or mounted on white mat or poster board.

CLASS V: Photojournalism Story Board

2 to 4 photos: any size but total exhibit must not exceed 11x14 inches including the mat or poster board mounting; depicting a single newsworthy story.

#### CLASS W: Photojournalism Album

Minimum of 10 newsworthy photos: published and unpublished work of the exhibitor, with suggested cut lines. If published, include a copy of the publication.

#### **4-H DIGITAL IMAGING**

- Please see Score Card # C1041 from Extension. One entry per Class.
- All finished pictures must be no smaller than 5x7 and no larger than 8x10.
- Black and white pictures must be done with gray scale. Color photos must be done with RGB or CMYK. Minimum printer output of 300 DPI or PPI should be used. All photos must be printed on photographic paper. No copy paper exhibits will be accepted.
- It is recommended that digital captures be taken on "high" resolution. Digital captures must be color corrected. Original image must be part of the mounted display, on the front of the exhibit mat for comparison (except for the enlargement in Class X.)
- A typed index card must be part of the mounted display, on the front of the exhibit mat, explaining what was done to arrive at the finished image.







• See the rules section at the beginning of Department 20 to understand how the 4-H photography label must be written out, and the margin requirements. The outside dimension of the mat or poster board should be no larger than 14"x22".

CLASS X: Regular film and Camera black/white or colored. Digitally imaged by scanning then enhanced or manipulated and printed by exhibitor.

CLASS Y: Digital Capture. Image captures Black/White or Color. Photo taken with a digital camera, then enhanced or manipulated and printed by exhibitor.

CLASS Z: Scanned enlargement imaged by a regular camera. Image capture with regular camera and film (not digital) scanned, and enlarged with no manipulation of any kind. Printed by exhibitor with original photo attached to the back.

CLASS ZZ: Photo Album:

Open to all members. Pictures must have a caption or self-critique. This album must contain only pictures from the current 4-H year. Grand and Reserve Grand may be awarded to each division at the discretion of the judge.

Lots and the number of prints required as follows:

- 1. First year album: 25 prints
- 2. Second year album: 30 prints
- 3. Third year album: 35 prints
- 4. Fourth year album: 40 prints
- 5. Fifth year album: 45 prints
- 6. Sixth year album: 50 prints
- 7. Seventh year album: 55 prints
- 8. Eighth year album: 60 prints
- 9. Ninth year album: 65 prints
- 10. Tenth year Album: 70 prints

All the Classes A-Z will use the following Lot numbers for entry:

- Lot 0. Cloverbud
- Lot 1. Junior
- Lot 2. Intermediate
- Lot 3. Senior

See Class ZZ for lots that apply to that class alone.

### **DEPARTMENT 22: 4-H NATURAL SCIENCE**

Location: The Marie Boe 4-H Building Points Allowed: Blue-40 Red-30 White-20 (Exceptions for CLASS G Lots 7-12)

#### ASTRONOMY

- Three entries per youth in Classes B, D and F are allowed.
- CLASS A: General Astronomy Notebooks: includes logs, readings, notes, sky of the month or essay.
- CLASS B: Functional Equipment: telescopes, star charts, plano-sphere, and celestro-sphere.

CLASS C: Creative Astronomy Models

CLASS D: Scientifically Accurate Models: other than solar systems.

CLASS E: Solar System Models

CLASS F: Other item not listed

The following lots apply to Class A through Class F.

- Lot 0. Cloverbud
- Lot 1. Junior
- Lot 2. Intermediate
- Lot 3. Senior

ENTOMOLOGY







All insect exhibits must be labeled to give the order and common name of insects in the collection and scientific name to as many as possible. All work, including labeling, should be that of the member.

CLASS G: Entomology Exhibits

Lot 1. Any item or display from "Creepy Crawlies"

Lot 2. Any item or display from "What's Bugging You?"

Lot 3. Any item or display from "Dragons, Houses, and Other Flies"

Lot 4. Insect collection containing 25 insects, including at least 5 orders

Lot 5. Exhibit of life stages of an insect, from egg to adult

Lot 6. Exhibit showing control or management of insects

#### Points Allowed for CLASS G: Lot 7-11

Blue-50 Red-40 White-30

Lot 7. Insect collection mounted and named including order and family, 50 insects involving 10 orders

Lot 8. Exhibit of the special activities of one insect

Lot 9. Insect collection preserved in plastic, named including order and family, 50 insects involving 10 orders Lot 10. Special collection of insects by economic importance, habitat, order, immature insects, foreign insects, etc.

Lot 11. Apiary exhibit showing honey, beeswax or home crafted hives and/or supers

#### Points Allowed for CLASS G: Lot 12

Blue-80 Red-65 White-50

Lot 12. Insect collection mounted and named to family and order, 75 insects involving 10 orders

#### **ENVIRONMENTAL STEWARDSHIP**

CLASS H: Discovery

- Lot 1. Air
- Lot 2. Energy
- Lot 3. Forestry
- Lot 4. Marine Life
- Lot 5. Soil
- Lot 6. Water
- Lot 7. Wildlife

CLASS I: Exploring Your Environment

- Lot 1. Any item or display from "Eco-Wonders"
- Lot 2. Any item or display from "Eco-Adventures"
- Lot 3. Any item or display from "Eco-Actions"
- CLASS J: Outdoor Adventures

Lot 1. Any item or display from "Hiking Trails"

- Lot 2. Any item or display from "Camping Adventures"
- Lot 3. Any item or display from "Backpacking Adventures"
- CLASS K: Science Discovery
  - Lot 1. Any item or display related to rocks and minerals
  - Lot 2. Any item or display related to the 3 R's: reduce, reuse, recycle.
  - Lot 3. Any item or display related to oceanography

Lot 4. Any item or display related to weather or climate

Lot 5. Any item or display related to spiders

Lot 6. Any item or display related to astronomy or outer space CLASS L: Forestry

Lot 1. Any item or display from "Follow the Path"

Lot 2. Any item or display from "Reach for the Canopy"

Lot 3. Any item or display from "Explore the Deep Woods"

CLASS M: Sports Fishing

Lot 1. Any item or display from "Take the Bait"

Lot 2. Any item or display from "Reel in the Fun"

Lot 3. Any item or display from "Cast Into the Future"

### **DEPARTMENT 23: 4-H TECHNOLOGICAL SCIENCE**

Location: The Marie Boe 4-H Building Points Allowed: Classes A-L Blue-40 Red-30 White-20







#### **Rules**:

- Classes A and B require that a copy of the plan sheet or design sheet accompany the exhibit
- No live engines allowed
- Classes A-D must have been successfully flown prior to exhibiting. A completed Certificate of Flight must accompany each entry
- Class D is intended for entries from the 4-H aerospace project curriculum. Attach a 3x5 card to entry form telling what the item is, what you did, and what was learned. Also list the publication title and the page number where the goals are listed for this project.

#### AEROSPACE/ROCKETRY

CLASS A: Rockets built from plans other than kits CLASS B: Rockets designed and built by exhibitor CLASS C: Model rockets from kits The following lots apply to Classes A-C Lot 0. Cloverbud Lot 1. Junior Lot 2. Intermediate Lot 3. Senior CLASS D: Aerospace projects Lot 1. Any item from "Stage 1: Pre-flight" Lot 2. Any item from "Stage 2: Lift Off" Lot 3. Any item from "Stage 4: Pilot in Command"

#### **BICYCLES AND ENGINES**

• A 3x5 card telling what the item is, it's use, what you did, and what was learned included.

**CLASS E:** Bicycles Lot 1. Any item or display from "Bicycling for Fun" Lot 2. Any item or display from "Wheels in Motion" **CLASS F:** Small Engines Lot 1. Any item from "Level 1: Crank It Up" Lot 2. Any item from "Level 2: Warm It Up" Lot 3. Any item from "Level 3: Tune It Up"

#### ELECTRICITY

• A 3x5 card telling what the item is, its use, what you did, and what was learned included.

**CLASS G:** Electricity Lot 1. Any item from "Magic of Electricity" Lot 2. Any item from "Investigating Electricity" Lot 3. Any item from "Wired for Power" Lot 4. Any item from "Entering Electronics"

#### WOODWORKING

• A 3x5 card telling what the item is, its use, what you did, and what was learned included.

CLASS H: Woodworking Wonders Lot 1. Any item from "Level 1: Measuring Up" Lot 2. Any item from "Level 2: Making the Cut" Lot 3. Any item from "Level 3: Nailing It Together" Lot 4. Any item from "Level 4: Finishing Up" CLASS I: Other Woodworking items not in curriculum. The following lots apply to Class I Lot 0. Cloverbud Lot 1. Junior







Lot 2. Intermediate Lot 3. Senior

#### COMPUTERS

• A 3x5 card telling what the item is, its use, what you did, and what was learned included.

CLASS J: Computer technology Lot 1. Any item or display from "Newbie Know-How-Getting Started with Computers" Lot 2. Any item or display from "Inside the Box+ CD-Building & Repairing Computers" Lot 3. Any item or display from "P2P Peer to Peer- Creating and Managing Networks" CLASS K: Geospatial Lot 1. Any item or display from "Exploring Spaces, Going Places" CLASS L: Robotics Lot 1. Any item or display from the Robotics project

### **DEPARTMENT 24: 4-H SOCIAL SCIENCES**

Location: The Marie Boe 4-H Building CLASS A: Child Care Exhibits CLASS B: Genealogy Departments A and B are open to anyone interested in participating either as a leader or member. Please contact the Extension Office.

# **DEPARTMENT 25: 4-H HORTICULTURE**

Location: The Marie Boe 4-H Building Entry Day: Tuesday before Fair by 12 noon. Points Allowed: Blue-30 Red-20 White-10

**Rules**:

- All 4-H Horticulture due Tuesday before Fair (August 13th) to Marie Boe Building by 12 noon.
- One entry per Class of each type/variety.
- Entries must have been planted, grown, and cared for by the 4-H member in San Juan County.
- Produce must be clean, pest and disease free.
- Refer to EB1610 "Suggestions for Vegetables Exhibits at Fair", or EB1103, "Selecting, Preparing and Judging Vegetables," for help in preparing exhibits, available from Extension.
- Compost must be "made by" the exhibitor.
- Please pick up all vegetables after 4pm Sunday or Monday after Fair before noon. Exhibits left behind will be donated.
- Flowers in arrangements need not be grown by member. Refer to Open Class section for information on color list, cut flower types. All containers should be marked with the exhibitors' name. Exhibitor is responsible for claiming container at the close of the Fair.

CLASS A: Flowers (3 single stems or 1 multiple spray/stalk in vase or container. CLASS B: Flower Arrangement (2 or more varieties) CLASS C: Baskets, Container Gardens or Potted Plants CLASS D: Beans, peas (Bring 6) CLASS E: Beets, carrots, potatoes, radishes, all root and tuber crops (bring 6) CLASS F: Cabbage, lettuce, broccoli (1 Head) CLASS G: Garlic (3 Heads) CLASS H: Peppers (Bring 3) CLASS I: Pumpkins (1 Large, 2 Mini)







CLASS J: Squash (Bring 2) CLASS K: Tomatoes (Bring 4) CLASS L: Berries (1 cup, no wild berries) CLASS M: Rhubarb (3 stalks) CLASS N: Herbs (Must be in pot or vase) CLASS O: Compost (Quart size zip-lock bag) CLASS P: Food Sculpture (Must be made of vegetable materials, need not be grown by member) CLASS Q: Scarecrow (must be able to stand on its own) CLASS R: Peaches (4) CLASS S: Apples (4) CLASS T: Pears (4) CLASS U: Other not listed (4)

The following apply to Class A-U:

- Lot 0. Cloverbud
- Lot 1. Junior
- Lot 2. Intermediate
- Lot 3. Senior

## **DEPARTMENT 26: 4-H FLEECE**

**Location:** Wool fleeces and fiber arts items will be judged and displayed in the Marie Boe 4-H Building. Llama Fiber will be judged by the llama judge and displayed in the llama barn. **Points Allowed:** Blue-40 Red-30 White-20

#### **Rules for Fleece:**

- Wool will be graded and judged on the following criteria:
  - a. Cleanliness of fleece
  - b. Staple length
  - c. Fiber diameter
  - d. Handle (soundness, weathering, softness, second cuts)
  - e. Weight and color when applicable.
- Fleeces must have been shorn this year and must not represent more than one year's growth.
- Fleeces are to be clean, unwashed, skirted and delivered in plastic bags. After judging, they will be set on top of the bag so the public may touch them.
- Judging may be in the wool barn, but the fleeces that are entered as 4-H Fleeces will be exhibited in the Marie Boe 4-H Building.
- Under each class, only one entry is permitted in each lot.
- The Judge or superintendent may disqualify any entry for just cause and may reassign entries to categories as deemed proper.

### WOOL FLEECE

White Fine Wool Breeds: CLASS A1: Merino Type CLASS A2: Rambouillet Type CLASS A3: Other appropriate breeds

White Down Wool Breeds: CLASS B1: Suffolk Type CLASS B2: Hampshire Type CLASS B3: Cheviot Type CLASS B4: Other appropriate breeds

White Medium Wool Breeds: CLASS C1: Columbia Type CLASS C2: Corriedale Type







CLASS C3: Other appropriate breeds

White Long Wool Breeds: CLASS D1: Lincoln Type CLASS D2: Border Leicester Type CLASS D3: Romney Type CLASS D4: Other appropriate breeds CLASS E: Natural Colored Fine Wool Breeds CLASS F: Natural Colored Down Wool Breeds CLASS G: Natural Colored Medium Wool Breeds CLASS H: Natural Colored Long Wool Breeds

### SPECIALTY FIBERS

#### **Rules for Fiber:**

• Enter Two (2) 1-ounce baggies of clean fiber with as little guard hair and debris as possible. Fiber entries must be submitted with an entry tag. The fiber sample must be from an animal entered and exhibited at the fair. Fibers will be displayed so that they can be touched.

CLASS I: Angora goat Hair (Mohair)

Use Lot. 1

CLASS J: Angora Rabbit (+ 9 month old animal and older)

Use Lot. 1

CLASS K: Llama Fiber

- Lot 1. Under one year
- Lot 2. Aged

CLASS L: Alpaca Fiber

- Lot 1. Under one year
  - Lot 2. Aged

CLASS M: Hand felted item

- Lot 0. Cloverbud
- Lot 1. Junior
- Lot 2. Intermediate
- Lot 3. Senior

The following lots apply to all Classes except for classes in the Specialty Fibers.

- Lot 1. Wether
- Lot 2. Ewe over one year old
- Lot 3. Ram lamb under one year
- Lot 4. Ewe lamb under one year
- Lot 5. Ram over one year old

## **DEPARTMENT 27: 4-H TANNING**

Location: The Marie Boe 4-H Building **Points Allowed:** 

Class A: Blue-60 Red-40 White-20 Class B: Blue-40 Red-20 White-10

### **Basis for scoring:**

- 1. Pliability 40 points
- 2. Cleanliness 10 points
- 3. Freedom from tears and holes 20 points
- 4. Adherence of hair or fiber to skin 20 points
- 5. Shape 10 points
- CLASS A: Large Skins
  - Lot 1. Deer
  - Lot 2. Goat
  - Lot 3. Cattle
  - Lot 4. Sheep pelts







CLASS B: Small Skins

- Lot 1. Rabbit
- Lot 2. Raccoon
- Lot 3. Muskrat
- Lot 4. Others not listed

# **DEPARTMENT 28: 4-H COMMUNICATIVE ARTS**

Location: The Marie Boe 4-H Building Points Allowed:

Class A and B: Blue-100 Red-80 White-60 Class C-H: Blue-40 Red-30 White-20 Class J-P, R, U and V: Blue-80 Red-60 White-40 Class Q, S and T: Blue-100 Red-80 White-60

**Rules:** 

- Please refer to "4-H Entry and Exhibit Deadlines" at the beginning of the Premium Book for special directions.
- Requirements, Information and Deadlines for entering Record Books can be acquired from the Extension Office or found on the 4-H Website.
- A Club Treasurer, Secretary, Reporter or President may submit a book as an entry in Class C. The Officer's book will contain planning/meeting records, and must be neat and complete.
- Judging will take place at the Fair for Classes C-H.
- Classes A & B will be judged after the Fair. 4-H Record Books (handwritten or electronic) are due on the published deadline after the Fair so that members can record their Fair highlights in their Record Books. These will be judged after the Fair, awarded premium points, and special awards (when available).

## 4-H CLUB RELATED

CLASS A: Level 1 Complete 4-H Record Book (Annual and Permanent Record Books)

CLASS B: Level 2 Complete 4-H Record Book (Annual and Permanent Record Books)

CLASS C: 4-H Club Officer's Book

CLASS D: 4-H Scrap book

This class will be a written and pictorial record of experiences with projects and activities in 4-H. It will be judged on creativity, neatness, design and clear legible journaling.

CLASS E: 4-H Event Poster

CLASS F: 4-H Cover Design (book, C.D., program cover etc.)

CLASS G: 4-H Newspaper Report

(review of an event or an experience i.e. workshop, book, play, movie, etc.) The report shall be one page typed and pictures are encouraged. Follow the guidelines in the 4-H Reporter PNW0325, available at the Extension Office.

CLASS H: 4-H Leadership Notebook/Binder

This is for members who have created notebooks that help others coordinate an activity, event, or project. A great organizational tool for a club.

### WRITTEN EXPRESSIVE ARTS

• Poetry to be presented in a typed format on 8.5-11 inch paper, or, in the case of Class O, typed or formatted on a word processor, or carefully drawn so as to be readable. Poetry collections shall be presented in a manuscript form, titled, indexed and typed.

CLASS J: Short Poem-24 lines or fewer-rhymed

- CLASS K: Short Poem-24 lines or fewer-unrhymed
- CLASS L: Long Poem-24 lines or more-rhymed
- CLASS M: Long Poem-24 lines or more-unrhymed
- CLASS N: Ballad- Poem that tells a story in rhymed verse in 24 lines or more
- CLASS O: Concrete Poem-A poetic idea expressed both through language and shape (visual)

CLASS P: Acrostic Poem-A visual acronym is formed vertically, with each letter of this vertical word or phrase, beginning a line of poetry that develops the idea of the word or phrase.







CLASS Q: Poetry Collection- Representing a variety of poetic styles or a variety of poems with a thematic link (4-6 poems can represent a collection) CLASS R: Original Story CLASS S: Original Book CLASS T: Original Play (musical or drama that can be either fanciful or factual.) CLASS U: Original Musical Score CLASS V: Other not listed Please following Lots apply to Classes A-V Lot 0. Cloverbud Lot 1. Junior Lot 2. Intermediate

Lot 3. Senior

# **4-H SMALL ANIMAL DEPARTMENTS 29-33**

# **DEPARTMENT 29: 4-H RABBITS & CAVIES**

Location: Poultry/Rabbit Tent **Points Allowed:** 

Showmanship: Blue-100 Red-80 White 60 Individual Type: Blue-30 Red-20 White-10 Meat Pen Type: Blue-40 Red-30 White-20

Rules for Market Rabbit Project:

• Read and follow all rules within the Market Animal Auction section of the Premium Book.

#### **Rules:**

- Before the Fair: club leaders should notify the Superintendent of the number of cages they will need. Upon entry the vet will inspect all animals. 4-H Rabbit Club Leaders from all islands will verify that the rabbits/cavies entered by 4-H Members in their Clubs are healthy and free of parasite to the best of their knowledge. The Veterinarian will have final say in rejecting any animal showing signs of insect infestation or disease.
- Type Class: All animals will be judged according to the Standard Of Perfection except crossbreds. Youth are responsible for bringing their animals to the show table for type class. If youth have multiple animals to bring to the table within a breed, youth are responsible for finding a friend to help them. Rabbits not brought to the show table will not be judged.
- Does with litters should be entered under the breed of the doe. The litter should be old enough to eat a commercial rabbit feed or grain.

#### CLASS A: Rabbit Showmanship

- The following lots apply to Class A:
- Lot 0. Cloverbud
- Lot 1. Junior
- Lot 2. Intermediate
- Lot 3. Senior

#### CLASS B: Fancy or Small Breeds

- Lot 1. Dutch
- Lot 2. Netherland Dwarf
- Lot 3. Polish
- Lot 4. Havana
- Lot 5. Florida Whites
- Lot 6. English Angora
- Lot 7. French Angora
- Lot 8. Mini Lop

- Lot 9. Holland Lop Lot 10. Himalayan Lot 11. Jersey Wooly Lot 12. Dwarf Hotot Lot 13. Mini Rex Lot 14. Harlequin Lot 15. Other fancy or small purebreds not listed above.
- CLASS C: Commercial or Heavy Breeds:
  - Lot 1. New Zealand
  - Lot 2. Californian
  - Lot 3. English Lops
  - Lot 4. French Lops
  - Lot 5. American Chinchilla
  - Lot 6. Giant Chinchilla







Lot 7. Standard Chinchilla Lot 8. Satins Lot 9. Palominos Lot 10. Checkered Giants Lot 11. Silver Fox Lot 12. Hotot Lot 13. Lilac Lot 14. Flemish Giant Lot 15. Rex Lot 16. Other commercial or heavy purebreds not listed above. CLASS D: Crossbreds (not eligible for Best of Show) Lot 1. Any age or gender crossbred rabbit

CLASS E: Market Pen Lot 1. A pen of 3 fryers, between 3 and 5.5 lbs., and not over 10 weeks of age of the same breed of the commercial or heavy meat breed rabbits.

CLASS F: Cavy Showmanship

# **DEPARTMENT 30: 4-H POULTRY**

Location: Poultry/Rabbit Tent Points Allowed:

Showmanship: Blue-100 Red-80 White 60 Individual: Blue-30 Red-20 White-10 Pen or Trio: Blue-40 Red-30 White-20 Eggs: Blue-20 Red-15 White-10

Rules for Market Poultry Project:

• Read and follow all rules within the Market Animal Auction section of the Premium Book, including the "Intent to Sell" form.

#### **Rules**:

- Before the Fair: Club leaders should notify the Superintendent of the number of cages needed. Upon entry
  the vet will inspect animals. 4-H Poultry Club Leaders from all islands will verify that the poultry entered by
  4-H Members in their Clubs are healthy and free of parasite to the best of their knowledge. The
  Veterinarian will have final say in rejecting any animal showing signs of insect infestation or disease.
- Type Class: All animals will be judged according to the APA Standard of Perfection except for the Pullet Production Layer Class (Class Q), the Market Poultry Class (Class R) and the Crossbreed Class (Class JJ). The Washington Junior Poultry Expo held during the State Fair does not offer classes for crossbreeds.
- Pullet Production Layer Rules (Class Q): Each member should raise their pullets from hatchlings. The pullets should be of the Standard Class of production laying breeds, including Sex Links, not mixed breeds, and not a bantam breed. Members should exhibit three pullets of the same breed, type, size and appearance. Birds must be a minimum of 4 months old and be a maximum of 7 months old at Fair time. Pullets will be judged on their health, and body conformation in regard to their potential to lay eggs.
- Poultry members can show two entries per lot. Excluded are classes O, P, Q and R.

CLASS A: Poultry Showmanship

The following lots apply to Class A.



The following lots apply:

Lot 1. Junior

Lot 3. Senior

months old.

months old.

mo. old

mo. old

months

months

Lot 7. Sow and litter

**CLASS G: Cavies** 

Lot 0. Cloverbud

Lot 2. Intermediate

The following lots will be judged by recognized

breeds. Crossbreds are not eligible for Best of Show.

Lot 1. Junior Boar- 12 to 22 oz., up to 4

Lot 2. Junior Sow- 12 to 22 oz., up to 4

Lot 3. Int. Boar- 23 to 32 oz., between 4 and 6

Lot 4. Int. Sow- 23 to 32 oz., between 4 and 6

Lot 5. Senior Boar- over 32 oz., older than 6

Lot 6. Senior Sow- over 32 oz., older than 6



wsu extension San Juan County

Lot 0. Cloverbud Lot 1. Junior Lot 2. Intermediate Lot 3. Senior CLASS B: American Class: Plymouth Rock, Rhode Is., New Hampshire, Jersey Giant CLASS C: Asiatic Class: Langshan, Brahmas, Cochin CLASS D: English Class: Australorp, Cornish, Orpingtons CLASS E: Mediterranean Class: Leghorn, Anacona, Minorca CLASS F: Continental Class: Polish, Hamburgs CLASS G: All Other Standard Size Breeds: Phoenix, Bubalaya, Araucana, Ameraucana (Easter Eggers) other AOSB CLASS H: Game Class Bantams CLASS I: Clean Leg Bantams CLASS J: Feathered Leg Bantams CLASS JJ: Crossbred Bantams or Standard size. Not eligible for Best Hen, Rooster or Show. The following lots apply to Class B through Class JJ. Lot 1. Single cock Lot 2. Single hen Lot 3. Single cockerel Lot 4. Single pullet Lot 5. Pen of 1 cock and 2 hens Lot 6. Pen of 1 cockerel and 2 pullets Lot 7. Pen of broilers Lot 8. Trio of pullets (not for auction) Lot 9. Trio of hens Lot 10. Pair in breed **CLASS K: Ducks** CLASS L: Geese CLASS M: Turkeys CLASS N: Ornamental Breeds The following lots apply to Class K through Class N. Lot 1. Male Lot 2. Female Lot 3. Pair of the same breed CLASS O: Dozen Eggs (Not for Market Auction) Judged on a uniform and aesthetically pleasing dozen.

• May enter one dozen eggs per lot.



Lot 1. White Lot 2. Brown Lot 3. Bantam Lot 4. Green/Blue Lot 5. Ornamental Lot 6. Duck or Goose Lot 7. Farmers Dozen (a variety of size, color and species of fowl eggs). Judged on a mis-matched, unblemished and aesthetically pleasing dozen. Lot 8. Other CLASS P: One Dozen Eggs (for Market Auction Sale) Lot 1. White Lot 2. Brown Lot 3. Bantam Lot 4. Green/Blue Lot 5. Ornamental Lot 6. Duck or Goose Lot 7. Farmers Dozen (a variety of size, color and species of fowl eggs). Judged on a mis-matched, unblemished and aesthetically pleasing dozen. Lot 8. Other • Eliaible Junior. Intermediate and Senior 4-H members. § One dozen per member maximum entry CLASS Q: Pullet Production Layers (for Market Auction Sale) Lot 1-Trio of same breed large fowl (duck or chicken) known for its high egg production. CLASS R: Market Poultry (for Market Auction Sale)

LASS R: Market Poultry (for Market Auction Sale) Lot 1- Chickens (3) Broilers not over nine weeks of age and at least 3 lbs. Lot 2-Turkey (1) not over 24 weeks of age and between 14 and 30 lbs. Lot 3- Pheasants (3) Broilers not over 18 weeks of age and between 1-3 lbs.

## **DEPARTMENT 31: 4-H DOGS**

Location: DogTent and Dog Arena

Dogs will be benched for display on Friday of Fair week. Dogs must enter by the side fairground gate off Dougherty Lane. Dogs are not allowed on fairgrounds except where specified for showing and during show times only.

#### **Points Allowed:**

Class A: Blue-100 Red-80 White-60 Classes B-D: Blue-40 Red-30 White-20

#### **Rules and Instructions:**







- <u>Please include the breed of your dog on your 4-H Entry Form on the showmanship line. Mixed breed dog</u> owners need to designate one AKC recognized breed for their dog that best suits it.
- ENFORCED! <u>4-H Dogs are not allowed on the fairgrounds except in the dog show arena and tent during show times.</u>
- Competition is open to any breed or mixed breed of dog.
- Please refer to the Washington State 4-H Dog Project Guidelines; EM4796 "Washington State Guide to 4-H Dog Project Guidelines" and the Washington State 4-H Dog Project Obedience Handling Guide for rules, regulations and guidelines. Please see the following site for more information. http://4h.wsu.edu/projects/dog.htm
- REQUIRED! All dog members are required to do at least a one hour shift of herdsmanship (with your dog benched) sometime during the hours of 10-5 Friday of Fair. Please sign up on a posted duty schedule provided by the dog superintendent.
- 4-H dogs must pass a vet check prior to showing and should have their vet records with them. All vaccines should be up to date including rabies.

CLASS A: Fitting & Showmanship

- Lot 0. Cloverbud
- Lot 1. Junior
- Lot 2. Intermediate
- Lot 3. Senior

CLASS B: Obedience Classes

- Lot 0. Cloverbud
- Lot 1. Junior
- Lot 2. Intermediate
- Lot 3. Senior

CLASS C: Decoration Lot 0. Cloverbud

- Lot 1. Junior
- Lot 2. Intermediate
- Lot 3. Senior

CLASS D: Service Dog Lot 0. Cloverbud Lot 1. Junior Lot 2. Intermediate Lot 3. Senior

CLASS E: Dog Tricks (No premium points)

- Lot 0. Cloverbud Lot 1. Junior Lot 2. Intermediate
- Lot 3. Senior

With the following Levels and Rules (Sub-lots):

- Sub-novice
- Beginner novice
- Pre-novice
- Novice
- Advanced novice
- Graduate novice
- Pre-open
- Open

Rules:

1. Junior members may enter only one dog in this show section. Intermediate and senior members may enter two dogs in this show section if space is available.

2. All dog show participants must enter Fitting and Showmanship, an obedience class and Herdsmanship.

3. State 4-H Fair Qualification: Exhibitors may only qualify for the WA State 4-H Fair by competing at the county fair or the designated county qualifying event.

4. State Fair Qualification – Sub-Novice, Beginner-Novice, Pre-Novice, and Novice Obedience:

a. Exhibitors receiving a red ribbon in both Fitting and Showmanship and Sub-Novice, Beginner Novice, Pre-Novice or Novice are not eligible for State 4-H Fair competition.

c. Exhibitors receiving a white ribbon in either Fitting and Showmanship or Sub-Novice, Beginner Novice, Pre-Novice or Novice are not eligible for State 4-H Fair competition.







d. Exhibitors receive blue ribbons in both Fitting and Showmanship and Obedience will be first to fill the county quota, followed in preference by: Blue in Fitting & Showmanship, Red in Obedience; and then a Red in Fitting and Showmanship, Blue in Obedience

5. State Fair Qualification – Advanced Novice and Above: Advanced Novice and above must qualify as a part of the county quota. Advanced Novice and above must qualify as follows:

a. Blue in Fitting and Showmanship and a minimum score of 100 points and passing a total of at least one half of the number of exercises in the class in the Advanced Novice or above obedience class.

b. Red in Fitting and Showmanship and blue in Advanced Novice or above obedience class.

c. Exhibitors receiving a red ribbon in both Fitting and Showmanship and an Advanced Novice or above obedience class are not eligible for State 4-H Fair competition.

d. Exhibitors receiving a white ribbon in either Fitting and Showmanship or an Advanced Novice or above obedience class are not eligible for State 4-H Fair competition.

6. State Fair Qualification – Exhibitors with two or more obedience dogs:

a. Exhibitor must receive either a blue or red ribbon in fitting and showmanship.

b. One of the exhibitor's dogs must qualify for the State 4-H Fair in obedience.

c. The dog that qualifies in obedience must be the same dog entered for State 4-H Fair competition.

d. The dog must be entered in State 4-H Fair competition in the same class in which they qualified at the county level.

e. If both of the exhibitor's dogs qualify for State 4-H Fair competition, the exhibitor must choose which dog(s) to enter. Intermediate and senior members may enter two dogs in this show section if space is available in their county allocation.

7. Baiting will be allowed in Fitting & Showing/ Showmanship Classes. Improper baiting in that class will be penalized. At no time will an exhibitor be allowed to bait their dog in an Obedience Class. Bringing bait into the show ring during an Obedience Class may result in forfeiture of all awards.

8. All rules and expectations for other 4-H animal exhibitors will be applicable to this section.

9. Anyone working or sitting in the benching area will be dressed appropriately for herdsmanship. Adults/non-exhibitors do not perform herdsmanship duties, but if in the working area must make an appropriate appearance to prevent reduction in herdsmanship scores for the 4-H member. Adults/non-exhibitors are discouraged from loitering within the working/exhibit area.

10. Proof of a current rabies vaccination by a licensed veterinarian will be required for vet check.

11. Aggressive/Unsocial Dogs: Dogs that exhibit aggressive, and/or unsocial, and/or problem behavior that cannot be controlled by their handler, are a serious safety issue. Leaders and superintendents have the immediate authority to excuse or place restrictions on such dog's participation in the 4-H Fair. Leaders and Superintendents will inform 4-H staff members of their decision and the appropriate plan of action would follow. Every effort should be made to see that the member is not excluded or excused. Alternative suggestions may be made to the 4-H member.

12. DOG EXHIBITOR DRESS CODE: 4-H dog project participants must dress tastefully and conservatively. Bare feet and exposed midriffs are not allowed. All shirts must have at least three finger width straps at the shoulders. Mesh or see through (sheer) clothing is not allowed. Undergarments may not be exposed. Clothing that advertises alcohol, drugs, tobacco, gang affiliation, sexually







explicit messages or obscenities will not be allowed. Skirt lengths will not exceed two inches above the top of the knee. All clothing and shoes must be clean and in good repair. 4-H participants may not participate in the County Fair unless they acknowledge and comply with the above dress code. If, in the opinion of the activity or event officials, a participant does not comply, the participant shall be given one opportunity to correct the problem. If participant fails to correct the problem, they will be asked to leave the activity or event and all awards and premiums shall be forfeited.

# **DEPARTMENT 32 4-H CATS**

### Location: Cat Tent

#### Points Allowed:

Showmanship: Blue-100 Red-80 White-60

Type and Cage Decoration: Blue-40 Red-30 White-20

#### Rules:

- Cats may be declawed or have clipped, capped claws.
- Cat must be free of all parasites (fleas, ear mites, ticks, etc.) and be in good health, clean and groomed.
- Cat must be up to date for all vaccinations and provide documentation of current rabies inoculation.
- All cats must arrive in an appropriate, safe animal carrier.
- All entries will be handled by their owner or handler and will be judged on leash and harness.
- REQUIRED! <u>All cat members are required to do at least a one hour shift of herdsmanship sometime during</u> the hours of 10-5 Thursday. Please sign up on a posted duty schedule provided by the cat superintendent.
- All judging and scoring will be done by 4-H standards and show procedures and scoring from WSU cat publications.
- Cage must have an Animal Stall Card for identification and project information.
- Exhibitors must provide water for their cats at all times.
- All decorated cat cages must be the work of the youth. Toys and decorations need not be original but the combination will be the idea and construction of the 4-H Member.
- The Grand Champion cats in Showmanship will be the entry in the Small Animal Round Robin. Final choice of cat for safety purposes will be the Superintendent's choice.
- No pregnant or nursing cats allowed.
- 4-H cats must pass a vet check prior to showing and should have their vet records with them. All vaccines should be up to date including rabies.

CLASS A: Showmanship (use EM4810 publication)

#### CLASS B: Purebred Cat Lot 1. Male (Toms and neutered) Lot 2. Female (Queens and spayed) CLASS C: Household Cat Lot 1. Male (Toms and neutered)

- Lot 2. Female (Queens and spayed)
- CLASS D: Senior Cats (10+ years)
  - Lot 1. Male (Toms and neutered)
- Lot 2. Female (Queens and spayed)
- CLASS E: Kittens (4 months 8 months of age)
  - Lot 1. Purebred-both sexes

Lot 2. Household-both sexes CLASS F: Cage Decoration (cats must be in full view) CLASS G: Showmanship Video; Not eligible for Grand Champion, Reserve Champion, or Bound

Grand Champion, Reserve Champion, or Round Robin

The following lots apply to Class A and G Lot 0. Cloverbud Lot 1. Junior Lot 2. Intermediate Lot 3. Senior









# **DEPARTMENT 33: 4-H POCKET & EXOTIC PETS**

Location: The Marie Boe 4-H Building Points Allowed: Showmanship: Blue-100 Red-80 White-60 Type and Cage Decor: Blue 30 Red-20 White-10

#### Rules:

- Members must be enrolled in Explore the World of Small Animals project listing. Limit of 5 animals per member.
- The member is responsible for the care, feeding, proper housing and display of their animals.
- Animals must be in good health. A vet check (if possible) will be necessary before animals are put on display.
- All animals must be in a secure and leak proof cage or aquarium. Padlocks might be necessary and supplies by exhibitor.
- Electrical outlets are limited if heat is needed during the day. The building is not heated. Please check with superintendents with regards to heating and/or pet removal at night.

#### CLASS A: Showmanship

CLASS B: Type

- The following lots apply:
- Lot 1. Rat
- Lot 2. Ferret
- Lot 3. Chinchilla
- Lot 4. Hedge Hog
- Lot 5. Snake
- Lot 6. Lizard Lot 7: Hamster
- Lot 8. Other not listed

CLASS C: Cage Decoration

• The cage decorations should compliment the animal inside and provide optimum public viewing.

The following lots apply to Classes A & C: Lot 0. Cloverbud

- Lot 1. Junior
- Lot 2. Intermediate
- Lot 3. Senior

# DEPARTMENT 34: 4-H DAIRY CATTLE

Location: Cattle Barn Points Allowed:

Showmanship: Blue-100 Red-80 White-60









Type: Blue-80 Red-60 White-40

• All animals will be shown in the breed of the sire.

CLASS A: 4-H Dairy Cattle Showmanship The following lots apply to Class A. Lot 1. Junior Lot 2. Intermediate Lot 3. Senior CLASS B: Holstein CLASS C: Jersey CLASS D Guernsey **CLASS E: Dexter CLASS F: Others** The following lots apply to Classes B-E. Lot 1. Heifer Calf, 4 to 12 months Lot 2. Yearling Heifer, 13 to 23 months Lot 3. Cow - milking, 2 to 3 years Lot 4. Cow 3 years and over Lot 5. Junior Bull calf, 8 Months or less Lot 6. Senior Bull calf, 9-12 Months Lot 7. Cow/Calf pair

# **DEPARTMENT 35: 4-H BEEF CATTLE**

### Location: Cattle Barn

### Points Allowed:

Showmanship: Blue-100 Red-80 White-60 Type: Blue-80 Red-60 White-40

#### **Rules for Market Beef Project:**

• Read and follow all rules within the Market Animal Auction section of the 4-H Exhibitor Guide.

CLASS A: 4-H Beef Cattle Showmanship

The following lots apply:

Lot 1. Junior Division

Lot 2. Intermediate Division

Lot 3. Senior Division

CLASS B: Aberdeen Angus

CLASS C: Hereford

CLASS D: Charolais

CLASS E: Other purebreds not listed

CLASS F: Crossbreeds

The following lots apply to Class B-F

Lot 1. Junior Bull Calf, 8 months or less

- Lot 2. Senior Bull Calf, 9 to 12 months
- Lot 3. Junior Heifer Calf, 8 months or less
- Lot 4. Senior Heifer Calf, 9 to 12 months
- Lot 5. Junior Yearling Heifer, 13 to 18 months
- Lot 6. Senior Yearling Heifer, 19 to 22 months
- Lot 7. Aged Cow, calved at least 14 months before Fair
- Lot 8. Feeder Beef, under 18 Months
- Lot 9. Cow/Calf pair

CLASS G: Oxen

- Lot 1. Under 12 months
- Lot 2.12 months or older (no intact males)
- CLASS H: Feeder Beef
  - Lot 1. Type Class

CLASS I: Market Beef







Lot 1. Type Class CLASS J: Alternative Breed Market Beef Lot 1. Type Class

## **DEPARTMENT 36: 4-H SHEEP**

Location: Sheep/Goat Barn Points Allowed: Showmanship: Blue-100 Red-80 White 60 Type: Blue-80 Red-60 White-40

Two entries per exhibitor per lot allowed.

#### **Rules for Market Lamb Project:**

- To qualify as a market lamb for auction, no permanent teeth may be present.
- Read and follow all rules within the Market Animal Auction section of the 4-H Exhibitor Guide.

CLASS A: Sheep Showmanship

Class AA: Sheep showmanship Milk or Wool/fiber breeds Wool animals must not have been shorn within 90 days of exhibit

The following lots apply to Class A and AA:

- Lot 1. Junior Division
- Lot 2. Intermediate Division
- Lot 3. Senior Division

CLASS B: Suffolk CLASS C: Texel CLASS D: Dorset CLASS E: Lincoln CLASS F: Cotswold CLASS G: North Country Cheviot CLASS H: Hampshire CLASS H: Hampshire CLASS I: Polypay CLASS J: Commercial - Ewes Only CLASS J: Cother Breeds, Meat CLASS K: Other Breeds, Wool CLASS M: Natural Colored CLASS N: Milking Sheep

The following lots apply to Class B-N: Lot 1. Ram 1 year old and under 2 years old Lot 2. Ram less than 1 year (Ram lamb) Lot 3. Pair Ram Lambs Lot 4. Pair Yearling Ewes Lot 5. Ewe 1 year old and under 2 years old Lot 6. Pair of Ewe Lambs

- Lot 7. Ewe under 1 year (ewe lamb)
- Lot 8. Aged Ewe (2 years and older)

Lot 9. Young flock owned and bred by exhibitor, to consist of one ram lamb and two ewe lambs

Lot 10. Best pair, either sex represented Lot 11. Produce of Ewe - 2 animals, any age, and either sex.

Lot 12. "Wooly Lamb" ewe, wether, or ram under 2 years old. Natural or colored wool breeds, animal not to have been shorn within 90 days of show. Judged on confirmation, condition, and fiber quality.

CLASS O: Oak Knoll Farm Best Breeding Ewe The purpose of this contest is to recognize 4-H members who are actively managing a breeding flock, however small. Each contestant may enter only 1 ewe. The ewe must be a proven breeder and she must have successfully lambed in the previous 12 months. She may be of any breed, or crossbred, and for any purpose. Contestants must submit a breeding history for the ewe, which will be reviewed by the judge prior to the competition. Ewes will be judged on their conformation to breed and suitability to purpose, and their breeding record. No premium points but a trophy will be awarded to the winner. Lot 1. Ewe with records

CLASS P: Feeder Lamb Lot 1. Type Class CLASS Q: Market Lamb Lot 1. Type Class CLASS R: Wether/Sire Dam - No Breed Distinction Lot 1. Type Class

### **DEPARTMENT 37: 4-H SWINE**

Location: Swine Barn Points Allowed:

Showmanship: Blue-100 Red-80 White 60







Type: Blue-80 Red-60 White-40

#### **Rules for Market Swine Project:**

• Read and follow all rules within the Market Animal Auction section of the 4-H Exhibitor Guide.

CLASS A: Swine Showmanship The following lots apply to Class A: Lot 1. Junior Division Lot 2. Intermediate Division Lot 3. Senior Division CLASS B: Duroc Jersey **CLASS C: Hampshire** CLASS D: Yorkshire CLASS E: Other purebreds not listed CLASS F: Crossbreeds The following lots apply to classes B-F Lot 1. Boar under 6 months Lot 2. Gilt, 4 to 6 months Lot 3. Gilt, over 6 months Lot 4. Sow Lot 5. Sow with liter CLASS G: Feeder Hog Lot 1. Type Class CLASS H: Market Hog Lot 1. Type Class

## DEPARTMENT 38: 4-H LLAMA & ALPACA

### Location: Alpaca Tent

#### **Points Allowed:**

Showmanship: Blue-100 Red-80 White-60 Performance: Blue-40 Red-30 White-20

#### **Rules**:

- The Llama/Alpaca should wear a black webbing or leather halter and lead with no adornment.
- The youth shall wear clean appropriate, dark long pants or shirt and dark footwear (no sandals allowed). A white shirt is desirable.
- The Llama/Alpaca will have been groomed for the class.
- The class will be judged on how well the 4-Hers react with the Llama/Alpaca and how well the
- Llama/Alpaca is trained and presented to the judge.

#### CLASS A: Llama/Alpaca Showmanship

- CLASS B: Obstacle Course (Performance)
  - The 4-H handler will lead the Llama through a series of obstacles. Intermediate and Senior handlers will use a pack on the animal for the obstacle course.

#### CLASS C: Public Relations (Performance)

The 4-H handler will lead the Llama through a series of "obstacles" using humans, wheelchair, and other objects found in public.

The following lots apply to Class A, B & C:







Lot 1. Junior Lot 2. Intermediate Lot 3. Senior

# **DEPARTMENT 39: 4-H GOATS**

Location: Sheep/Goat Barn Points Allowed: Showmanship: Blue-100 Red-80 White 60 Type: Blue-80 Red-60 White-40 Performance Class: Blue-40- Red-30 White-20

#### Rules for all goat members:

• Goats with horns must wear horn protection at all times in the show ring. No horned dairy goat animals are allowed. No horned animals may be shown by Cloverbud members. Please refer to all the rules about horned animals in the Washington State 4-H Policy and Procedure Handbook.

• Members exhibiting goats may show in either Small or Large Goat showmanship, but not both, unless the member has properly enrolled for each one.

Rules for Market Goat Project:

- Read and follow all rules within the Market Animal Auction section of the 4-H Exhibitor Guide.
- Market goats must be between 70 and 120 pounds at the livestock weigh in held on Tuesday of Fair week.
- The goat must be less than one year of age at the time of Fair. To qualify as a market goat for auction, no permanent teeth may be present.
- Only does and weathers will be allowed. No Billie's.
- The market goat must be at least 50% meat breed.

#### CLASS A: Small Goat Showmanship

Small Goat is defined as a mature goat (over one year) under the height of 29 inches when measured from the ground to the top of the shoulder. Or (if under one year) a Pygmy, Small Breed Fiber Goat or a mixed breed where one of the parents is a Pygmy, or a small breed fiber goat.

CLASS AA: Small Goat Dairy Showmanship All small dairy goats. A Small Dairy Goat is defined as a mature goat under 29 inches when measured from the ground to the top of the shoulder, is a Nigerian dwarf, other dairy breed or has at least one dairy breed parent under 29 inches.

Small Goat showmen (other than cloverbuds) qualify for the Small Animal Round Robin.

All large goats (meat and fiber animals), except dairy goats. Large Goat is defined as a mature goat 29 inches or taller when measured from the ground to the top of the shoulder. Or as any mixed breed where one parent is a meat breed goat, or large breed fiber goat.

CLASS BB: Large Dairy Goat Showmanship All large dairy goats. Large Goat is defined as a mature goat 29 inches or taller when measured from the ground to the top of the shoulder. Or as any mixed breed where one parent is a dairy breed goat (other than Nigerian Dwarf).

Large Goat Showmen qualify for the Large Animal Round Robin.

The following lots apply to Classes A - BB:

CLASS B: Large Goat Showmanship







wsu extension San Juan County

Lot 0. Cloverbud (applies to members with small goats only Class A and AA - according to 4-H Policy & Procedure Handbook) Lot 1. Junior Lot 2. Intermediate Lot 3. Senior Large Meat Goat Type Classes: CLASS C: Market Goat Lot 1. Market Type Class CLASS D: Feeder Goat CLASS E: Meat Breeding Animal Lots for Classes D - E: Lot 1. Does under 1 yr (Kid) Lot 2. Doe 1 - 2 yrs (Yearling) Lot 3. Doe 2+ yrs (Aged Doe) Lot 4. Buck kid under 6 months Large Dairy Goat Type Classes: CLASS F: Saanen CLASS G: Nubian CLASS H: Alpine CLASS I: Toggenburg CLASS J: LaMancha CLASS K: Oberhasli CLASS L: Dairy Crossbreds CLASS M: All Other Dairy Purebreds The following Lots apply to Class F-M.

Lot 1. Buck kid, under 6 months Lot 2. Doeling, under 1 year Lot 3. Dry yearling, under 2 years Lot 4. Milking yearling, under 2 years Lot 5. Doe, over 2 years Lot 6. Wether Lot 7. Pair – 2 goats from same herd Lot 8. Best udder – Goat must be lactating or "in

Other Large Goat Type Classes: CLASS N: Fiber Breeds CLASS O: Other not listed Lots for Classes N - O: Lot 1. Buck kid, under 6 months Lot 2. Doeling, under 1 year Lot 3. Dry yearling, under 2 years Lot 4. Milking yearling, under 2 years Lot 5. Doe, over 2 years Lot 6. Wether Lot 7. Pair - 2 goats from same herd Lot 8. Best udder; Doe must be lactating or "in milk" Small Goat Type Classes: CLASS P: Pygmy CLASS Q: Fiber Breed CLASS R: Other Breed and Crossbreeds Lots for Classes P - R: Lot 1. Does under 1 yr (Kid) Lot 2. Doe 1 - 2 yrs (Yearling) Lot 3. Doe 2+ yrs (Aged Doe) Lot 4. Buck kid under 6 months Small Goat Dairy Type Classes: CLASS S: Nigerian Dwarf CLASS T: Other Mini Breeds and Crossbreeds Lots for Classes S - T: Lot 1. Buck kid. under 6 months Lot 2. Doeling, under 1 year Lot 3. Dry yearling, under 2 years Lot 4. Milking yearling, under 2 years Lot 5. Doe, over 2 years Lot 6. Wether Lot. 7 Pair – 2 goats from same herd Lot 8. Best udder - Goat must be lactating or "in milk" CLASS U: Harness/Pack- Performance Lot 1. Goat in Training – Goat can be led through designated course by handler or

designated obstacle course. May be led if there is a refusal.

assistant with handler and cart.

Lot 2. Advanced Goat – Goat Driven through

# **DEPARTMENT 40: 4-H JUDGING CONTESTS**


**Locations:** Throughout the Fair refer to the 4-H schedule. **Points Allowed:** Blue-80 Red-60 White-40

#### Rules:

milk"

• Participants must put their full names and indicate the class on their judging cards to avoid disqualification. NO TALKING while judging.

CLASS A: Horse CLASS B: Rabbits/Cavy CLASS C: Poultry







wsu extension San Juan County



CLASS D: Dog CLASS E: Cat CLASS F: Pocket Pets/Exotic Animals CLASS G: Large Livestock CLASS H: Llama/Alpaca CLASS I: Still Life Please use the appropriate Lot: Lot 0. Cloverbud Lot 1. Junior Lot 2. Intermediate Lot 3. Senior

## 4-H EQUINE: DEPARTMENTS 41-42

#### Superintendent: Trisha Arnott Over All 4-H and Open Horses: Trisha Arnott Western Games Open/4-H: Refer to 4-H and Fair Schedule

#### Rules and Regulations:

- Horse members must follow the rules listed below in addition to the Entry Rules for all 4-H Animals located in the beginning of the 4-H section of this book.
- All 4-H classes will be conducted as follows in the 4-H Horse Project #PNW 587 and The Pacific Northwest 4-H Horse Contest Guide. The Horse Contest Guide supersedes other manuals. Each exhibitor is responsible for knowing the rules. These publications can be found at the Extension Office or at the State 4-H website: <u>http://extension.wsu.edu/4h/projects/stem/horse/</u>







- See The Horse Contest Guide for proper class, tack and attire. Note: bitless bridles are not allowed except mechanical hackamores in Western Games. Chin straps and stirrup keepers required. A Tack and attire inspection will be done prior to exhibiting.
- Members must wear ASTM/SEI approved helmets while riding or driving. There will be no exceptions.
- **4-H Dress Code:** 4-H program participants & volunteers are expected to abide by the 4-H dress code during the Fair:

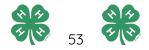
1. Articles of clothing, which display profanity, products, or slogans, which promote tobacco, alcohol, drugs, sex, or advertise gang symbols or affiliation are prohibited.

2. Items of clothing, which expose bare midriffs, bare chests/cleavage, undergarments, or that are transparent (see-through) are prohibited. Super short shorts, halter-tops, tube shirts, and spaghetti strapped (less than one inch) tank tops are not appropriate.

3. When mounted but not in competitive classes, long pants and shirts with a sleeve covering the shoulder should be worn for safety.

4. Boots must fit flat in the stirrup with the ball of the foot on the flat of the iron or stirrup: must be able to move freely in the stirrup and be able to slide out. Boot heel must have an adequate heel stop to prevent the forward movement of the boot through the stirrup.

- 5. Any 4-H member having an unclean stall any day of the Fair will forfeit their premium money. Stalls must be cleaned and horses must be fed and watered by 7:30 am each day.
- 6. If equine assistance is needed, leaders may assist for safety reasons or if a member is physically unable (except to hold the horse for a brief time). Parents, family, friends, trainers and non-leader adults may not help 4-H competitors with their horses. This includes bathing, tacking, grooming, handling and riding. Parents and trainers are not allowed to coach exhibitors from the sidelines while youth are being judged. Exhibitors should seek help from other 4-Hers if needed. Only the 4-H member may ride or show their own project horse during the week of the fair (exceptions are shared horse projects registered with the Extension). Failure to comply will result in forfeiture of premiums and participation in events.
  - 4-H horses will be accepted at the Fairgrounds on Tuesday of fair week for the veterinarian check.
  - Stallions are not permitted in 4-H entries.
  - 4-H members must register their primary and secondary (replacement) horse, by completing the Horse Certificate on or before May 15 of the current year (90 days prior to fair State regulations). 4-H Horse Certificates (C0233) are available from horse leaders or the Extension Office.
  - If a horse is leased or borrowed, a 4-H Lease Form must be in the Extension Office on or before May 15 of the current year.
  - Shared Animals -Two members may jointly care for and show one animal. These two 4-H members may not compete in the same class or lot at an event. A Shared animal agreement form must be submitted to Extension by animal acquisition dates.
  - In the case of severe injury, illness or death or a safety issue with the certified primary project horse, a 4-H member may switch to the designated certified secondary project horse. A Horse Replacement Form must be completed and submitted along with documentation (letter of explanation from your veterinarian) for approval to the 4-H Program Coordinator, within 48 hours of the examining veterinary's signature and prior to the 4-H event. The 4-H Coordinator will approve/deny the request and forward any changes in status to the 4-H leader, horse show manager and/or 4-H horse superintendent. The certified secondary horse would also be eligible if youth qualifies to compete at state 4-H fair.
  - In the case of severe injury, illness or death or safety issue with the certified primary project horse, the 4-H member may request to substitute a safe and suitable non-certified project horse in cases where the







member does not have a certified secondary project horse or the secondary horse is ineligible. Non-certified 4-H horse entrees may ride in 4-H classes and receive Danish ribbons at the 4-H sponsored horse shows and at the SJ County Fair, but are ineligible for Premium Points, 4-H awards, or Rosette ribbons and will not be allowed to exhibit at State 4-H Fair. A Horse Replacement Form must be filed with the Extension Office and, if approved, a Horse Certificate must be completed and filed with Extension prior to showing the horse at a 4-H sponsored event.

- State rules require that members who qualify for State Fair use the same horse at State Fair as was used to qualify at the County Fair (no substitutes/replacements allowed).
- To qualify a horse for the San Juan County Fair, as per the Horse Rule and Policies document adopted by county horse leaders, the following needs to be turned in or documented by the club leader prior to the start of the Fair:

a) A Permanent Record Book filled out b) Attendance at 70% = 2/3 of club meetings c) Public Demonstration or Illustrated Talk d) Community Service project.

- See the Open Class Rules and/or 4-H Grievance Procedures for disputes related to judging results.
- 4-H horse members must participate in the judging contest.

• Perpetual trophies must be turned in into the Extension office prior to registration being accepted for class entry at the Fair.

• No cell phone, iPod or electronic devices used while on herdsmanship duty, in the show ring or horse arena while competing, practicing or warming up.

### 4-H Horse Medals Program:

The objective of the Medals Program is to challenge and reward outstanding 4-H Horse Program members to continue their pursuit of equitation excellence, leadership, sportsmanship, and responsibility. Please refer and follow the Proposal for San Juan County 4-H Equitation and Showmanship Medal Program guidelines provided from 4-H leaders or Extension Staff.

#### 4-H MEDALS INFORMATION

For Intermediates and Seniors only. Entrants for the Bronze Medal Class must pre-qualify with a Blue Danish in a previous Showmanship, Hunt Seat or Stock Seat class in their respective division. A Bronze level Medal in Showmanship, Hunt Seat or Stock Seat is required to test at the Silver level and a Silver Medal is required to test at the Gold Level. Medal participants will ride against a "Standard" with no minimum number of riders required. No medals need be given.

## **DEPARTMENT 41: 4-H PERFORMANCE HORSE**

#### Points Allowed:

Showmanship: Blue-100 Red-80 White 60 Mare-Foal Showmanship: Blue-80 Red-60 White-40 Performance Classes: Blue-40 Red-30 White-20

The following equine event descriptions are included here to give horse members some details about available classes. Please refer to the Horse Events Schedule.

#### Showmanship:







• The show person is to demonstrate the ability to lead, turn and control their animal as the judge directs. See The Horse Contest Guide, for the elaboration of the following Basis For Scoring:

25% The 4-H Member 25% Horse and Equipment 50% Showing

• These classes are not transferable and represent separate project areas. The Showmanship Class entered will determine the division for which the rider will be receiving 4-H premiums and qualifying for State competition. One rider may have one principal horse and one substitute horse for each project entry (up to three). The same horse may be used in all projects. Project horses must be identified for Gaming, Performance and/or Dressage Jumping by May 15th on Official 4-H Horse Certificates. In the event one rider qualifies for both divisions, they may only attend one division at State (this is a State rule).

#### Mare and Foal Showmanship:

4-H member and one handler enter the arena with mare and foal, 4-H member leading the foal. 4-H member presents the foal as in a regular showmanship class, then takes the mare from the handler and presents her as in a conformation class. The class will be judged on the improvement of the foal over the dam. The 4-H member should be prepared to answer questions regarding the project.

#### 4-H Hunt Seat Bareback Equitation:

Riders to be judged on hands, seat and general horsemanship. All riders may be asked to execute any appropriate test the judge may deem advisable. May be Hunt Seat or Saddle Seat attire.

#### 4-H Hunt Seat Equitation:

Rider should have a workman-like appearance. Judged on form, hands, seat and general horsemanship.

#### 4-H Saddle Seat Equitation:

Rider should give the impression of effective and easy control. To be judged at a walk, trot and canter.

#### 4-H Dressage:

Dressage Performance Test requirements are the same for juniors, intermediates, and senior members. Test is to be ridden and judged according to USEF tests. Tests are usually updated by USEF every 4 to 5 years. Exhibitors should make sure they are using the most current test each year. Tests may be read, but must be limited to reading each movement one time only, as it is written. Ride is to be judged on horse's gait, impulsion and submission; the rider's position and seat; and the correctness and effectiveness of the aids. Each movement is scored (0 to 10 points) to establish whether the movement performed was insufficient (4 or below) or sufficient (5 or above). Additional information on how to ride the test and how the test is to be judged can be found in the Oregon 4-H Dressage Manual, 4-H 1311. For current copies of tests, see your 4-H leader or Extension.

#### 4-H Stock Seat Bareback Equitation:

Riders are to be judged on hands, seat and suitability of horse and rider. Basic position same as stock seat. Chaps not allowed.

#### 4-H Stock Seat Equitation:

Riders will be judged on seat, hands, and appointments of horse and suitability of horse to ride. Good hands are paramount.

#### 4-H Trail:


The trail class is a mounted test of horse control and the rider's ability to guide the horse through a series of obstacles.

#### 4-H Pleasure Harness Driving:

Please refer to Harness Driving Manual (EM4881) for a complete list of rules and requirements.

#### **4-H Equitation Over Fences:**

• Senior Fence Height will be 2 ft. 9 inches







- Intermediate Fence Height will be 2ft. 6 inches
- Junior Fence Height will be 18 inches

(State Fair fence heights will be 3 feet or less)

The performance begins when the horse enters the ring or is given the signal to proceed after entering the ring. Except for refusal, jumping faults of the horse will not be considered unless it is the result of the rider's ability. Three cumulative refusals will eliminate the horse and rider. Course will consist of at least six obstacles with at least one change of direction.

# **DEPARTMENT 42: 4-H GAMES ON HORSEBACK**

Points Allowed: Blue-40 Red-30 White-20 Rules:

• Western Games 4-H and Open Class all follow 4-H rules. Please refer to the 4-H Horse Project #PNW587 and the Pacific Northwest 4-H Horse Contest Guide for rules.

Games Include:

Flag Race Figure 8 Keyhole Race Pole bending Barrel Racing, International Flag

