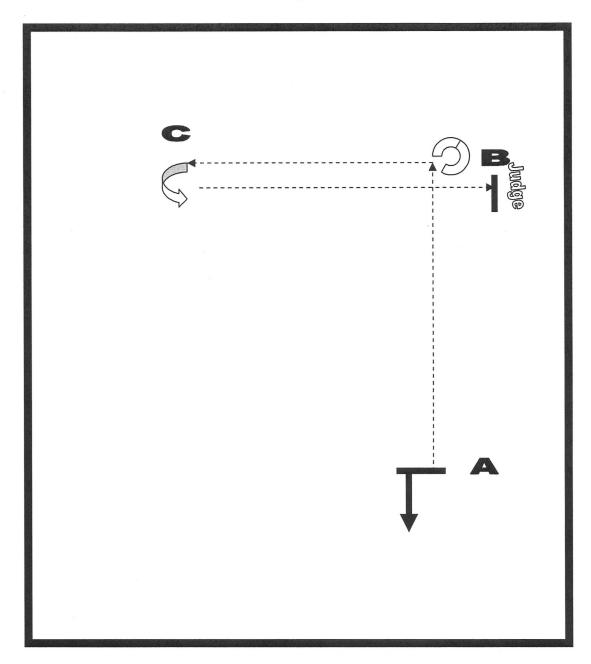
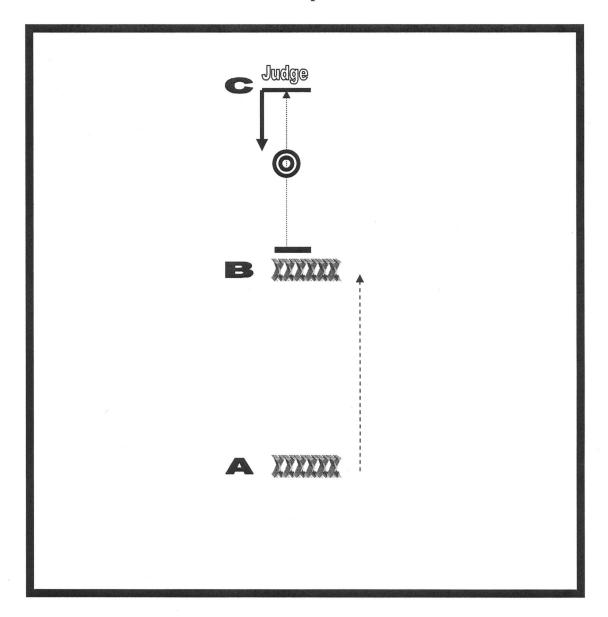
Senior Showmanship Bronze Pattern #1



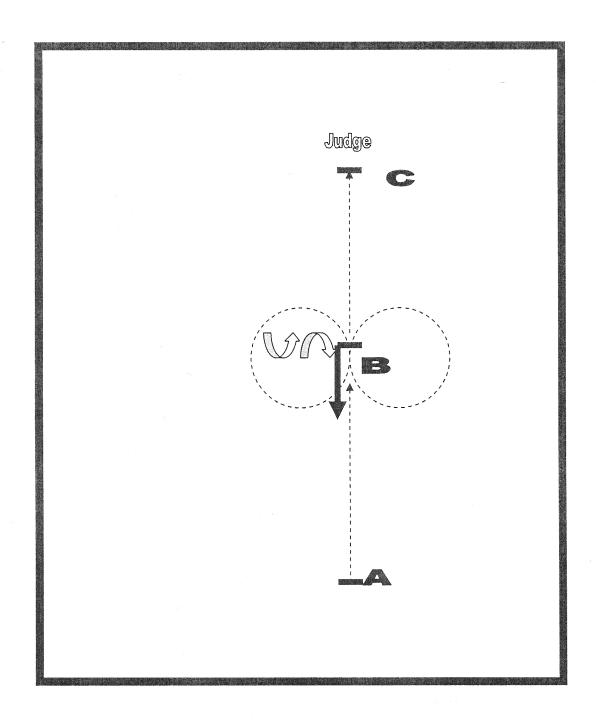
- 1. Wait at A. When acknowledged, back 7 steps.
- 2. Trot to B.
- 3. Perform a 270-degree right haunch turn.
- 4. Trot to C. Halt.
- 5. Perform a 180-degree left forehand turn.
- 6. Trot to B. Halt. Set-up for inspection.
- 7. When dismissed, walk into line.

Senior Showmanship Bronze Pattern #2



- 1. Wait at A. When acknowledged, sidepass 6 steps to the right (3 cross-over steps).
- 2. Trot until even with B. Halt
- 3. Move to the off side of your horse. Sidepass 6 steps to the left (3 cross-over steps). Return to the near side of your horse.
- 4. Walk half-way to C. Perform a 360-degree right haunch turn. Continue walking to C.
- 5. Halt. Back 7 steps.
- 6. Set-up for inspection. Answer question.
- 7. Wait to be dismissed.

Senior Showmanship Bronze Pattern #3



- 1. Wait at A. When acknowledged, trot to B.
- 2. Trot a figure-8 starting to the left. Halt
- 3. Back 7 steps and close.
- 4. Perform a 180-degree right haunch turn. Move to the off side of your horse.
- 5. Perform a 180-degree left forehand turn. Return to the near side of your horse.
- 6. Trot to C and set-up. Answer question.
- 7. Wait to be excused.